(19) World Intellectual Property Organization International Bureau





(43) International Publication Date 24 October 2002 (24.10.2002)

PCT

(10) International Publication Number WO 02/083146 A1

- (51) International Patent Classification⁷: A61K 31/56, 31/4196, 38/24, A61P 5/24, 15/00 // (A61K 38/24, 31:56) (A61K 38/24, 31:4196)
- (21) International Application Number: PCT/CA01/00517
- **(22) International Filing Date:** 17 April 2001 (17.04.2001)
- (25) Filing Language: English
- (26) Publication Language: English
- (71) Applicant (for all designated States except US): ARES TRADING S.A. [CH/CH]; Château de Vaumarcus, CH-2028 VAUMARCUS (CH).
- (72) Inventors; and
- (75) Inventors/Applicants (for US only): CASPER, Robert, F. [CA/CA]; 9 Meredith Crescent, Toronto, Ontario M4W 3B7 (CA). MITWALLY, Mohamed, Farouk, Mohamed [EG/CA]; 387 Melrose Avenue, North York, Ontario M5M 1Z6 (CA).
- (74) Agents: VAN ZANT, Joan, M. et al.; Swabey Ogilvy Renault, 1981 McGill College Avenue, Suite 1600, Montreal, Québec H3A 2Y3 (CA).

- (81) Designated States (national): AE, AG, AL, AM, AT, AU, AZ, BA, BB, BG, BR, BY, BZ, CA, CH, CN, CR, CU, CZ, DE, DK, DM, DZ, EE, ES, FI, GB, GD, GE, GH, GM, HR, HU, ID, IL, IN, IS, JP, KE, KG, KP, KR, KZ, LC, LK, LR, LS, LT, LU, LV, MA, MD, MG, MK, MN, MW, MX, MZ, NO, NZ, PL, PT, RO, RU, SD, SE, SG, SI, SK, SL, TJ, TM, TR, TT, TZ, UA, UG, US, UZ, VN, YU, ZA, ZW.
- (84) Designated States (regional): ARIPO patent (GH, GM, KE, LS, MW, MZ, SD, SL, SZ, TZ, UG, ZW), Eurasian patent (AM, AZ, BY, KG, KZ, MD, RU, TJ, TM), European patent (AT, BE, CH, CY, DE, DK, ES, FI, FR, GB, GR, IE, IT, LU, MC, NL, PT, SE, TR), OAPI patent (BF, BJ, CF, CG, CI, CM, GA, GN, GW, ML, MR, NE, SN, TD, TG).

Published:

- with international search report
- before the expiration of the time limit for amending the claims and to be republished in the event of receipt of amendments

For two-letter codes and other abbreviations, refer to the "Guidance Notes on Codes and Abbreviations" appearing at the beginning of each regular issue of the PCT Gazette.



1

(54) Title: MULTIPLE DOSE AROMATASE INHIBITOR FOR TREATING INFERTILITY

(57) Abstract: A method of inducing ovulation in a female suffering from anovulatory infertility which comprises administering to said female two or more daily doses of at least one aromatase inhibitor. A method for augmenting ovulation in an ovulating female suffering from unexplained infertility or another type of ovulatory infertility which comprises administering to said female two or more daily doses of at least one aromatase inhibitor early in one or more menstrual cycles. A method of substantially reducing dosage levels of follicle stimulating hormone (FSH) for administration to a female undergoing infertility treatment which comprises administering a combination of two or more daily doses of at least one aromatase inhibitor (AI) with a plurality of daily doses of follicle stimulating hormone (FSH). A method of increasing response to a follicle stimulating hormone from a female who is a poor responder to follicle stimulation, which comprises administering a combination of two or more daily doses or at least one aromatase inhibitor (AI) with a plurality of daily doses of follicle stimulating hormone (FSH). Also disclosed are related pharmaceutical preparations and uses.

TITLE

5

15

20

25

30

35

Multiple Dose Aromatase Inhibitor for Treating Infertility

FIELD OF THE INVENTION

This invention relates to the use of multiple doses of aromatase inhibitors (Als) for inducing and augmenting ovulation in females with anovulatory infertility or unexplained infertility and other types of ovulatory infertility. Also described is the use of Als together with follicle stimulating hormone (FSH) for controlled ovarian hyperstimulation. Also disclosed are pharmaceutical formulations comprising the aromatase inhibitors and methods for administering them to females.

10 BACKGROUND OF THE INVENTION

In women with WHO type II anovulatory infertility such as polycystic ovary syndrome (PCOS), the treatment of first choice for the induction of ovulation is an anti-estrogen. The most commonly used drug is clomiphene citrate (CC). However, 20 to 25 percent of women do not ovulate with CC. In addition, clinical data reveal a discrepancy between ovulation and conception rates during CC treatment¹, and a higher than expected incidence of miscarriage in conception cycles². These observations have been attributed to the anti-estrogenic mechanism of action of CC resulting in long-lasting estrogen receptor depletion. Thus, CC may have a negative effect on the quality and quantity of cervical mucus³, on endometrial development⁴, and on other as yet undetermined fertility factors since CC is accumulated in the body as a result of its long half-life⁵.

In CC failures, gonadotropin preparations such as human menopausal gonadotropin (hMG) or follicle stimulating hormone (FSH) have been used as a second-line treatment for ovulation induction. In women with polycystic ovary syndrome, because of the high sensitivity of the ovaries to gonadotropin stimulation, treatment with hMG or FSH is difficult to control and characteristically induces multiple follicles. The result is a high frequency of multiple pregnancies and increased risk of ovarian hyperstimulation syndrome (OHSS)⁶. Therefore, a simple oral treatment that could be used without risk of hyperstimulation and with minimal monitoring is the preferred first line of therapy.

Additionally, although it has been established that pregnancy rates for women who take CC are less than expected based on ovulation rates, CC therapy is widely administered to women with unexplained infertility, often without ultrasound monitoring, in order to induce the development of multiple follicles⁷. The use of CC in these women may be unsuccessful because of antiestrogenic effects on endometrial development. A recent study has prospectively applied morphometric analysis of the endometrium, which is a quantitative and objective technique to study the effect of CC on the endometrium in a group of normal women. In this study, CC was found to have a deleterious effect on the endometrium, demonstrated by a reduction in glandular density and an increase in the number of vacuolated cells⁸. In some exceptional cases, normal ovulatory women may

receive 6 to 12 cycles of CC before it is finally determined that the anti-estrogenic effects of CC on the endometrium are actually causing an anti-conception action. For these reasons, a simple, inexpensive and safe alternative to CC for use in normally ovulatory women, in whom frequent cycle monitoring is difficult, is also required.

The induction of ovulation constitutes a vital part of infertility management. Unfortunately, most current therapeutic approaches for induction of ovulation have been empiric⁹. For over 40 years, clomiphene citrate (CC) has been the most commonly used treatment for the induction and augmentation of ovulation, accounting for about two thirds of the fertility drugs prescribed in the United States¹⁰. However, the mechanism(s) and site(s) of CC action have only been partially clarified despite extensive clinical research¹¹.

Mechanism of CC action

5

10

15

20

25

30

35

It is believed that the 2 isomers of CC exert either an anti-estrogenic effect (zu-clomiphene) or a weak estrogen agonist effect (en-clomiphene) at estrogen binding sites in the pituitary and hypothalamus, thus releasing the hypothalamic/pituitary axis from the inhibitory effect of the major circulating estrogen, estradiol (E₂)¹². In women with PCOS, CC-induced ovulation was accompanied by increased secretion of LH and FSH with enhanced estrogen secretion. Increased LH pulse amplitude after CC, together with decreased pituitary sensitivity to a GnRH bolus, suggested that CC acted predominantly on the hypothalamus to cause release of larger pulses of GnRH into the pituitary-portal system¹³. Similar findings have been reported in normal ovulatory women¹⁴. Various mechanisms of CC action have also been suggested at the level of the pituitary and/or the ovary. In particular, the ovarian actions of CC have not been widely appreciated¹⁵. However, the overall mechanism of CC action may be the sum of its effects on the hypothalamus, pituitary and ovary as discussed by Adashi¹⁶.

Approaches to improve pregnancy outcome with CC

In order to improve the outcome of CC treatment, various approaches have been suggested to overcome the antiestrogenic effect of CC. One approach has been to administer estrogen concomitantly during CC treatment to attain high estrogen levels to overcome the antiestrogenic effect of CC. Some investigators have reported success with this approach while others have reported no benefit or even a deleterious effect of estrogen administration. Another approach to reduce adverse effects has been to administer CC earlier during the menstrual cycle rather than starting on day 5²⁰, in the hopes of allowing the anti-estrogenic effect to wear off to some extent. A third approach has been to combine another selective estrogen receptor modulator like tamoxifen, which has more estrogen agonistic effect on the endometrium with CC²¹. However, none of the above mentioned strategies has proved to be completely successful in avoiding the peripheral antiestrogenic effects of CC. In addition to a discrepancy between ovulation and pregnancy rates with CC treatment, 20% to 25% of anovulatory women are resistant

to CC and fail to ovulate at doses up to 150 mg daily. In CC failures, gonadotropins have been used as a second-line treatment for ovulation induction. However, they are associated with higher risk of multiple pregnancy, and severe ovarian hyperstimulation syndrome, especially in women with PCOS. Therefore, a simple oral alternative to CC that could be used without high risk and which requires minimal monitoring would be the preferred first line of therapy for ovulation induction.

Aromatase Inhibitor

5

10

15

20

25

30

35

A group of highly selective Als has been approved for use in postmenopausal women with breast cancer to suppress estrogen production. These Als have a relatively short half-life (approximately 48 hours) compared to CC, and therefore would be eliminated from the body rapidly²². In addition, since no estrogen receptor down-regulation occurs, no adverse effects on estrogen target tissues, as observed in CC treated cycles, would be expected.

Physiology of Aromatase Enzyme

Aromatase is a cytochrome P-450 hemoprotein-containing enzyme complex that catalyzes the rate-limiting step in the production of estrogens, i.e. the conversion of androstenedione and testosterone, via three hydroxylation steps, to estrone and estradiol²³. Aromatase activity is present in many tissues, such as the ovaries, adipose tissue, muscle, liver, breast tissue, and in malignant breast tumors. The main sources of circulating estrogens are the ovaries in premenopausal women and adipose tissue in post-menopausal women²⁴. Although aromatase has features in common with other steroidogenic P-450 enzymes, the heme-binding region has only 17.9±23.5% amino acids identical to those of other steroidogenic P-450 enzymes. This observation suggests that P-450arom belongs to a separate gene family which has been designated CYP19²⁵. Aromatase catalyzes the conversion of androgens to estrone (E₁), which is further converted to the potent estrogen estradiol (E₂) by the enzyme 17ß-HSD type 1 in the granulosa cell.

Development of aromatase inhibitors

Aromatase is a good target for selective inhibition because estrogen production is a terminal step in the biosynthetic sequence. There are two types of aromatase inhibitors; steroidal (type I inhibitors) and non-steroidal inhibitors (type II inhibitors). Type I steroidal aromatase inhibitors are all derivatives of androstenedione that act as a false substrate and bind irreversibly to the androgen-binding site with continuing treatment. For this reason, they are also called suicide inhibitors. 4-hydroxyandrostenedione, the first selective steroidal aromatase inhibitor to be used clinically, has proved to be effective in tamoxifen-resistant breast cancer patients and is available in many countries world-wide²⁶. Type II non-steroidal aromatase inhibitors exert their function through binding to the heme moiety of the cytochrome P450 enzyme. The first of these inhibitors to be used

clinically was aminoglutethimide, which induces a medical adrenalectomy by inhibiting many other enzymes involved in steroid biosynthesis²⁷. Although aminoglutethimide is an effective hormonal agent in postmenopausal breast cancer, its use is complicated by the need for concurrent corticosteroid replacement, in addition to side effects like lethargy, rashes, nausea and fever that results in 8–15% of patients stopping treatment. The lack of specificity and unfavorable toxicity profile of aminoglutethimide have led to the search for more specific aromatase inhibitors. In addition, the above mentioned aromatase inhibitors were not able to completely inhibit aromatase activity in premenopausal patients²⁸.

Aromatase inhibitors such as anastrozole, ZN 1033, (Arimidex®), letrozole, CGS 20267, (Femara®) and vorozole (Rivizor®) are selective Als, available for clinical use in North America and other parts of the world for treatment of postmenopausal breast cancer. These triazole (antifungal) derivatives are reversible, competitive Als, which are highly potent and selective²9. Their intrinsic potency is considerably greater than that of aminoglutethimide, and at doses of 1-5 mg/day, inhibit estrogen levels by 97% to >99%. This level of aromatase inhibition results in estradiol concentrations below detection by most sensitive immunoassays. The high affinity of Als for aromatase is thought to reside in the N-4 nitrogen of the triazole ring that coordinates with the heme iron atom of the aromatase enzyme complex. Als are completely absorbed after oral administration with mean terminal t₁/2 of approximately 50 hr (range, 30-60 hr). They are cleared from the systemic circulation mainly by the liver. Another Al available commercially is xemestane(Aromasin™) which is an example of a steroidal inhibitor with short half-life.

In animal studies, letrozole resulted in increased FSH and LH when given to mature female rats and about a 30% increase in ovarian weight³⁰. In the bonnet monkey, treatment with aromatase inhibitors to induce estradiol deficiency led to development of multiple normal Graafian follicles in vivo, and normal response of granulosa and theca cells to gonadotropins in vitro $(109)^{31}$. In vivo data describe a continuum of inhibition of aromatase, with aminoglutethimide (90%), vorozole (93%), anastrozole (97%), and letrozole (98.5%) displaying increasing potency and specificity³². Letrozole has an IC₅₀ of 11.5 nM in vitro and ED₅₀ of 1-3 μ g/kg in vivo when given orally. The disposition of orally administered letrozole in healthy postmenopausal women is characterized by steady-state plasma concentrations in 4 to 8 hours, and a half-life of approximately 45 hours. The absolute systemic bioavailability of letrozole after oral administration was 100% compared with the same dose given intravenously³³. Doses up to 30 mg have been well tolerated³⁴. The lethal dose in mice and rats is approximately 2000 mg/kg. There is no experience in humans with an overdose of letrozole³⁵.

The following publications by the inventors disclose the subject matter of the present application.

The success of aromatase inhibition by letrozole in inducing ovulation in women with PCOS has been reported 36 . In a series of 10 patients with PCOS who either failed to ovulate (n=4) or ovulated with an endometrial thickness \leq 5 mm (n=6) in response to CC administration, ovulation occurred in 7 of the 10 letrozole treated cycles (70%), with clinical pregnancy in 2 patients and chemical pregnancy in one patient. The mean number of mature follicles was 2.6, ranging from 1 to 4 follicles in the 7 ovulatory cycles. The mean level of estradiol on the day of hCG administration was 1076 pmol/L with mean estradiol per follicle of 378 pmol/L. This estradiol level allowed the growth of the endometrium to an adequate thickness that ranged from 0.7 cm to 0.9cm on the day of hCG administration, showing the absence of antiestrogenic effects as seen with CC.

In a second study, comparable success of letrozole in inducing ovulation in 12 women with PCOS women, in addition to success in augmenting ovulation in a group of 10 ovulatory women was presented. Patients in both groups tried CC in prior treatment cycles with an inadequate response. With letrozole treatment, ovulation occurred in 9 of 12 cycles (75%) and pregnancy was achieved in 3 patients (25%) in the PCOS group. In the ovulatory group, letrozole resulted in a mean number of 2.3 mature follicles and a mean endometrial thickness of 0.8 cm. Pregnancy was achieved in one patient (10%)³⁷.

The use of letrozole in conjunction with FSH has been studied for controlled ovarian super ovulation in both ovulatory women with unexplained infertility and anovulatory women with PCOS³⁸. The use of letrozole was associated with a significantly lower FSH dose required for achievement of adequate ovarian super ovulation. The pregnancy rate and endometrial thickness with letrozole and FSH treatment was similar to FSH alone. We have also shown an improvement in ovarian response to FSH stimulation with the use of letrozole in low responders during ovarian stimulation³⁹.

In U.S. Patent No. 5,583,128 granted Dec. 10, 1996 to Bhatnagar, there is described the use of aromatase inhibitors for contraception in female primates of reproductive age without substantially affecting the menstrual cycle of the female primate. The contraceptive action of the aromatase inhibitors is reversible, that is to say once their use has been discontinued pregnancy can occur in the treated primates as early as the next cycle.

In U.S. Patent No. 5, 491, 136 granted Feb. 13, 1996 to Peet et al, the use of aromatase inhibitors in the treatment of breast cancer is described.

All references referred to here are incorporated by reference into this application.

Summary of the Invention

10

15

20

25

30

35

The present invention mimics the action of CC, without depletion of estrogen receptors, by administration of an aromatase inhibitor (AI) in the early part of the menstrual cycle. This is believed to result in release of the hypothalamic/pituitary axis from estrogenic negative feedback, thereby increasing gonadotropin secretion and

resulting in stimulation of ovarian follicles. In addition, a peripheral mechanism of action at the level of the ovary may also be present, secondary to prevention of androgen conversion to estrogen and an increase in intra-ovarian androgen concentration. In the primate ovary, androgen has been shown to increase granulosa cell FSH receptors⁴⁰,⁴¹ (refs) thereby increasing ovarian responsiveness to FSH. The Ais preferred have a substantially shorter half life which means the AI does not accumulate in the body thereby providing therapy with decreased side effects as compared with CC.

5

10

15

20

25

30

35

In a first aspect the present invention provides a method of inducing ovulation in a female suffering from anovulatory infertility which comprises administering to said female two or more of daily doses of at least one aromatase inhibitor. Preferably, a total of 2 to 10 daily doses of the aromatase inhibitor are administered. Most preferably, a total of 5 daily doses of the aromatase inhibitor are administered.

Next, the invention provides a method for augmenting ovulation in an ovulating female suffering from unexplained infertility or another type of ovulatory infertility which comprises administering to said female two or more daily doses of at least one aromatase inhibitor early in one or more menstrual cycles.

In another aspect the invention provides a method of substantially reducing dosage levels of follicle stimulating hormone (FSH) for administration to a female which comprises administering a combination of two or more daily doses of at least one aromatase inhibitor (AI) with a plurality of daily doses of follicle stimulating hormone (FSH).

In some commercial forms of FSH, luteinizing hormone (LH) may also be present, and hence, the invention also encompasses daily doses of FSH and LH in place of daily doses of FSH alone.

The invention further provides a method of increasing response to follicle stimulating hormone in a female who is a poor responder to follicle stimulation, which comprises administering a combination of two or more daily doses of at least one aromatase inhibitor (AI) with daily doses of follicle stimulating hormone (FSH).

Another aspect provides a pharmaceutical preparation for treating infertility in a female comprising two or more daily doses of a composition comprising an effective amount for inducing or augmenting ovulation of an aromatase inhibitor together with a pharmaceutically acceptable carrier.

The invention also provides a two component pharmaceutical preparation for treating infertility in a female comprising two or more daily doses of an aromatase inhibitor together with a pharmaceutically acceptable carrier in combination with a plurality of daily doses of follicle stimulating hormone together with a pharmaceutically acceptable carrier. The infertility may arise in an anovulatory female or an ovulatory female suffering from unexplained infertility or other types of ovulatory infertility. Alternatively, the female may

be a poor responder to follicle stimulation. Finally, the amount of FSH used in combination with AI is substantially less than in preparations where FSH is used alone.

The invention also provides for the use of two or more daily doses of an aromatase inhibitor for treating infertility in a female, each dose comprising an effective amount of an aromatase inhibitor for inducing or augmenting ovulation.

The invention also provides for the use of two or more daily doses of an aromatase inhibitor in combination with a plurality of daily doses of follicle stimulating hormone for treating infertility in a female wherein the amount of follicle stimulating hormone is substantially reduced as compared with the use of follicle stimulating hormone on its own.

The invention further provides for the use of two or more daily doses of an aromatase inhibitor in combination with a plurality of daily doses of follicle stimulating hormone for treating a female who is a poor responder to follicle stimulation to increase follicle production.

Another part of the invention comprises the use of two or more daily doses of an aromatase inhibitor in the preparation of a medicament for the treatment of infertility in a female.

Finally the invention provides for the use of two or more daily doses of an aromatase inhibitor in combination with a plurality of daily doses of follicle stimulating hormone for treating infertility in a female. The infertility problems are those described earlier.

DETAILED DESCRIPTION OF THE INVENTION

The female is preferably a human being, but use of the treatments to other species as appropriate is envisaged.

While one aromatase inhibitor is preferred for use in the present invention, combinations of aromatase inhibitors may be used especially those of aromatase inhibitors having different half-lives. The aromatase inhibitor is preferably selected from aromatase inhibitors having a half-life of about 8 hours to about 4 days, more preferably from aromatase inhibitors having a half-life of about 2 days. Most beneficial are those aromatase inhibitors selected from non-steroidal and reversible aromatase inhibitors. More detail on the types of aromatase inhibitors that may be used in the methods, uses and preparations of the present invention appears subsequently herein.

Aromatase Inhibitor

5

10

15

20

25

30

35

The aromatase inhibitors that have been found to be most useful of the commercially available forms are those in oral form. This form offers clear advantages over other forms, including convenience and patient compliance. Preferred aromatase inhibitors of those that are commercially available include anastrozole, letrozole, vorozole and exemestane. Exemestane (AromasinTM) is an example of a steroidal aromatase inhibitor that may be used in the present invention.

By "aromatase inhibitors" there are to be understood substances that inhibit the enzyme aromatase (=oestrogen synthetase), which is responsible for converting androgens to oestrogens.

Aromatase inhibitors may have a non-steroidal or a steroidal chemical structure.

5 According to the present invention, both non-steroidal aromatase inhibitors and steroidal aromatase inhibitors can be used.

By aromatase inhibitors there are to be understood especially those substances that in a determination of the in vitro inhibition of aromatase activity exhibit IC_{50} values of 10^{-5} M or lower, especially 10^{-6} M or lower, preferably 10^{-7} M or lower and most especially 10^{-8} M or lower.

10

15

20

25

30

The in vitro inhibition of aromatase activity can be demonstrated, for example, using the methods described in J. Biol. Chem. 249, 5364 (1974) or in J. Enzyme Inhib. 4, 169 (1990). In addition, IC_{50} values for aromatase inhibition can be obtained, for example, in vitro by a direct product isolation method relating to inhibition of the conversion of 4-¹⁴ C-androstenedione to 4-¹⁴ C-oestrone in human placental microsomes.

By aromatase inhibitors there are to be understood most especially substances for which the minimum effective dose in the case of in vivo aromatase inhibition is 10 mg/kg or less, especially 1 mg/kg or less, preferably 0.1 mg/kg or less and most especially 0.01 mg/kg or less.

In vivo aromatase inhibition can be determined, for example, by the following method [see J. Enzyme Inhib. 4, 179 (1990)]: androstenedione (30 mg/kg subcutaneously) is administered on its own or together with a compound of the invention (orally or subcutaneously) to sexually immature female rats for a period of 4 days. After the fourth administration, the rats are sacrificed and the uteri are isolated and weighed. The aromatase inhibition is determined by the extent to which the hypertrophy of the uterus induced by the administration of androstenedione alone is suppressed or reduced by the simultaneous administration of the compound according to the invention.

The following groups of compounds are listed as examples of aromatase inhibitors. Each individual group forms a group of aromatase inhibitors that can be used successfully in accordance with the present invention:

(a) The compounds of formulae I and I* as defined in EP-A-165 904. These are especially the compounds of formula I

$$R_2$$
 R_2
 R_3
 R_4
 R_5
 R_6
 R_7
 R_7
 R_7
 R_7
 R_7
 R_7
 R_7
 R_7
 R_7

wherein R_1 is hydrogen, lower alkyl; lower alkyl substituted by hydroxy, lower alkoxy, lower alkanoyloxy, lower alkanoyl, amino, lower alkylamino, di-lower alkylamino, halogen, sulfo, carboxy, lower alkoxycarbonyl, carbamoyl or by cyano; nitro, halogen, hydroxy, lower alkoxy, lower alkanoyloxy, phenylsulfonyloxy, lower alkylsulfonyloxy, mercapto, lower alkylthio, lower alkylsulfinyl, lower alkylsulfonyl, lower alkanoylthio, amino, lower alkylamino, di-lower alkylamino, lower alkyleneamino, N-morpholino, N-thiomorpholino, Npiperazino that is unsubstituted or lower alkyl-substituted in the 4-position, tri-lower alkylammonio, sulfo, lower alkoxysulfonyl, sulfamoyl, lower alkylsulfamoyl, di-lower alkylsulfamoyl, formyl; iminomethyl that is unsubstituted or substituted at the nitrogen atom by hydroxy, lower alkoxy, lower alkanoyloxy, lower alkyl, phenyl or by amino; C2 -C7 alkanoyl, benzoyl, carboxy, lower alkoxycarbonyl, carbamoyl, lower alkylcarbamoyl, dilower alkylcarbamoyl, cyano, 5-tetrazolyl, unsubstituted or lower alkyl-substituted 4,5dihydro-2-oxazolyl or hydroxycarbamoyl; and R2 is hydrogen, lower alkyl, phenyl-lower alkyl, carboxy-lower alkyl, lower alkoxycarbonyl-lower alkyl, halogen, hydroxy, lower alkoxy, lower alkanoyloxy, mercapto, lower alkylthio, phenyl-lower alkylthio, phenylthio, lower alkanoylthio, carboxy, lower alkoxycarbonyl or lower alkanoyl; the 7,8-dihydro derivatives thereof; and the compounds of formula I*

20

5

10

15

$$R_2$$
 $(CH_2)n$
 N
 (I^*)

wherein n is 0, 1, 2, 3 or 4; and R_1 and R_2 are as defined above for formula I; it being possible for the phenyl ring in the radicals phenylsulfonyloxy, phenyliminomethyl, benzoyl,

phenyl-lower alkyl, phenyl-lower alkylthio and phenylthio to be unsubstituted or substituted by lower alkyl, lower alkoxy or by halogen; it being possible in a compound of formula I* for the two substituents C_6 H_4 -- R_1 and R_2 to be linked to each of the saturated carbon atoms of the saturated ring, either both to the same carbon atom or both to different carbon atoms, and pharmaceutically acceptable salts thereof.

Individual compounds that may be given special mention here are:

- (1) 5-(p-cyanophenyl)imidazo[1,5-a]pyridine,
- (2) 5-(p-ethoxycarbonylphenyl)imidazo[1,5-a]pyridine,
- (3) 5-(p-carboxyphenyl)imidazo[1,5-a]pyridine,

- 10 (4) 5-(p-tert-butylaminocarbonylphenyl)imidazo[1,5-a]pyridine,
 - (5) 5-(p-ethoxycarbonylphenyl)-5,6,7,8-tetrahydroimidazo[1,5-a]pyridine,
 - (6) 5-(p-carboxyphenyl)-5,6,7,8-tetrahydroimidazo[1,5-a]pyridine,
 - (7) 5-(p-carbamoylphenyl)-5,6,7,8-tetrahydroimidazo[1,5-a]pyridine,
 - (8) 5-(p-tolyl)-5,6,7,8-tetrahydroimidazo[1,5-a]pyridine,
- 15 (9) 5-(p-hydroxymethylphenyl)imidazo[1,5-a]pyridine,
 - (10) 5-(p-cyanophenyl)-7,8-dihydroimidazo[1,5-a]pyridine,
 - (11) 5-(p-bromophenyl)-5,6,7,8-tetrahydroimidazo[1,5-a]pyridine,
 - (12) 5-(p-hydroxymethylphenyl)-5,6,7,8-tetrahydroimidazo[1,5-a]pyridine,
 - (13) 5-(p-formylphenyl)-5,6,7,8-tetrahydroimidazo[1,5-a]pyridine,
- 20 (14) 5-(p-cyanophenyl)-5-methylthio-5,6,7,8-tetrahydroimidazo[1,5-a]pyridine,
 - (15) 5-(p-cyanophenyl)-5-ethoxycarbonyl-5,6,7,8-tetrahydroimidazo[1,5-a]pyridine,
 - (16) 5-(p-aminophenyl)-5,6,7,8-tetrahydroimidazo[1,5-a]pyridine,
 - (17) 5-(p-formylphenyl)imidazo[1,5-a]pyridine,
 - (18) 5-(p-carbamoylphenyl)imidazo[1,5-a]pyridine,
- 25 (19) 5H-5-(4-tert-butylaminocarbonylphenyl)-6,7-dihydropyrrolo[1,2-c]imidazole,
 - (20) 5H-5-(4-cyanophenyl)-6,7-dihydropyrrolo[1,2-c]imidazole,
 - (21) 5H-5-(4-cyanophenyl)-6,7,8,9-tetrahydroimidazo[1,5-a]azepine,
 - (22) 5-(4-cyanophenyl)-6-ethoxycarbonylmethyl-5,6,7,8-tetrahydroimidazo[1,5-a]pyridine,
 - (23) 5-(4-cyanophenyl)-6-carboxymethyl-5,6,7,8-tetrahydroimidazo[1,5-a]pyridine
- 30 (24) 5-benzyl-5-(4-cyanophenyl)-5,6,7,8-tetrahydroimidazo[1,5-a]pyridine,
 - (25) 7-(p-cyanophenyl)-5,6,7,8-tetrahydroimidazo[1,5-a]pyridine,
 - (26) 7-(p-carbamoylphenyl)-5,6,7,8-tetrahydroimidazo[1,5-a]pyridine,
 - (27) 5-(p-cyanophenyl)-5,6,7,8-tetrahydroimidazo[1,5-a]pyridine (=Fadrozol).
 - (b) The compounds of formula I as defined in EP-A 236 940. These are especially the
- 35 compounds of formula I

$$\begin{array}{c|c}
R_1 & C \equiv N \\
W - C & R_2
\end{array}$$
(I)

wherein R and R₀, independently of one another, are each hydrogen or lower alkyl, or R and Ro at adjacent carbon atoms, together with the benzene ting to which they are bonded, form a naphthalene or tetrahydronaphthalene ring; wherein R₁ is hydrogen, lower 5 alkyl, aryl, aryl-lower alkyl or lower alkenyl; R2 is hydrogen, lower alkyl, aryl, aryl-lower alkyl, (lower alkyl, aryl or aryl-lower alkyl)-thio or lower alkenyl, or wherein R₁ and R₂ together are lower alkylidene or C₄ -C₆ alkylene; wherein W is 1-imidazolyl, 1-(1,2,4 or 1,3,4)-triazolyl, 3-pyridyl or one of the mentioned heterocyclic radicals substituted by 10 lower alkyl; and aryl within the context of the above definitions has the following meanings: phenyl that is unsubstituted or substituted by one or two substituents from the group lower alkyl, lower alkoxy, hydroxy, lower alkanoyloxy, nitro, amino, halogen, trifluoromethyl, cyano, carboxy, lower alkoxycarbonyl, carbamoyl, N-lower alkylcarbamoyl, N,N-di-lower alkylcarbamoyl, lower alkanoyl, benzoyl, lower alkylcarbamoyl, Nlower alkylsulfamoyl and N,N-di-lower alkylsulfamoyl; also thienyl, indolyl, pyridyl or furyl, 15 or one of the four last-mentioned heterocyclic radicals monosubstituted by lower alkyl, lower alkoxy, cyano or by halogen; and pharmaceutically acceptable salts thereof.

Individual compounds from that group that may be given special mention are:

- (1) 4-[alpha-(4-cyanophenyl)-1-imidazolylmethyl]-benzonitrile,
- (2) 4-[alpha-(3-pyridyl)-1-imidazolylmethyl]-benzonitrile,
 - (3) 4-[alpha-(4-cyanobenzyl)-1-imidazolylmethyl]-benzonitrile,
 - (4) 1-(4-cyanophenyl)-1-(1-imidazolyl)-ethylene,

- (5) 4-[alpha-(4-cyanophenyl)-1-(1,2,4-triazolyl)methyl]-benzonitrile,
- (6) 4-[alpha-(4-cyanophenyl)-3-pyridylmethyl]-benzonitrile.
- 25 (c) The compounds of formula I as defined in EP-A-408 509. These are especially the compounds of formula I

$$\begin{array}{c|c} & & & \\ & & & \\ R_1 & & & \\ & & & \\ & & & \\ & & & \\ & & & \\ & & & \\ & & & \\ & & & \\ & & & \\ & & & \\ & & & \\ & & & \\ & & \\ & &$$

wherein Tetr is 1- or 2-tetrazolyl that is unsubstituted or substituted in the 5-position by lower alkyl, phenyl-lower alkyl or by lower alkanoyl; R and R₂, independently of one another, are each hydrogen; lower alkyl that is unsubstituted or substituted by hydroxy, lower alkoxy, halogen, carboxy, lower alkoxycarbonyl, (amino, lower alkylamino or dilower alkylamino)-carbonyl or by cyano; lower alkenyl, aryl, heteroaryl, aryl-lower alkyl, C₃ -C₆ cycloalkyl, C₃ -C₆ cycloalkyl-lower alkyl, lower alkylthio, arylthio or aryl-lower alkylthio; or R₁ and R₂ together are straight-chained C₄ -C₆ alkylene that is unsubstituted or substituted by lower alkyl, or are a group --(CH $_2$) $_m$ -1,2-phenylene-(CH $_2$) $_n$ -- wherein m and n, independently of one another, are each 1 or 2 and 1,2-phenylene is unsubstituted or substituted in the same way as phenyl in the definition of aryl below, or are lower alkylidene that is unsubstituted or mono- or di-substituted by aryl; and R and R₀, independently of one another, are each hydrogen or lower alkyl; or R and R₀ together, located at adjacent carbon atoms of the benzene ring, are a benzo group that is unsubstituted or substituted in the same way as phenyl in the definition of aryl below; aryl in the above definitions being phenyl that is unsubstituted or substituted by one or more substituents from the group consisting of lower alkyl, lower alkoxy, hydroxy, lower alkanoyloxy, nitro, amino, halogen, trifluoromethyl, carboxy, lower alkoxycarbonyl, (amino, lower alkylamino or di-lower alkylamino)-carbonyl, cyano, lower alkanoyl, benzoyl, lower alkylsulfonyl and (amino, lower alkylamino or di-lower alkylamino)-sulfonyl; heteroaryl in the above definitions being an aromatic heterocyclic radical from the group consisting of pyrrolyl, pyrazolyl, imidazolyl, triazolyl, tetrazolyl, furanyl, thienyl, isoxazolyl, oxazolyl, oxadiazolyl, isothiazolyl, thiazolyl, thiadiazolyl, pyridyl, pyridazinyl, pyrimidyl, pyrazinyl, triazinyl, indolyl, isoindolyl, benzimidazolyl, benzotriazolyl, benzofuranyl, benzothienyl, benzoxazolyl, benzothiazolyl, benzoxadiazolyl, benzothiadiazolyl, quinolyl and isoquinolyl that is unsubstituted or substituted in the same way as phenyl in the definition of aryl above; and pharmaceutically acceptable salts thereof.

Individual compounds from that group that may be given special mention are:

30 (1) 4-(2-tetrazolyl)methyl-benzonitrile,

5

10

15

20

- (2) 4-[α -(4-cyanophenyl)-(2-tetrazolyl)methyl]-benzonitrile,
- (3) 1-cyano-4-(1-tetrazolyl)methyl-naphthalene,

- (4) $4-[\alpha-(4-cyanophenyl)-(1-tetrazolyl)methyl]-benzonitrile.$
- (d) The compounds of formula I as defined in European Patent Application No. 91810110.6. These are especially the compounds of formula I

5

10

15

20

wherein X is halogen, cyano, carbamoyl, N-lower alkylcarbamoyl, N-cycloalkyl-lower alkylcarbamoyl, N,N-di-lower alkylcarbamoyl, N-arylcarbamoyl, hydroxy, lower alkoxy, aryl-lower alkoxy or aryloxy, wherein aryl is phenyl or naphthyl, each of which is unsubstituted or substituted by lower alkyl, hydroxy, lower alkoxy, halogen and/or by trifluoromethyl; Y is a group --CH $_2$ --A wherein A is 1-imidazolyl, 1-(1,2,4-triazolyl), 1-(1,3,4-triazolyl), 1-(1,2,3-triazolyl), 1-(1,2,5-triazolyl), 1-tetrazolyl or 2-tetrazolyl, or Y is hydrogen, R $_1$ and R $_1$, independently of one another, are each hydrogen, lower alkyl or a group --CH $_2$ --A as defined for Y, or R $_1$ and R $_2$ together are --(CH $_2$) $_n$ -- wherein n is 3, 4 or 5, with the proviso that one of the radicals Y, R $_1$ and R $_2$ is a group --CH $_2$ --A, with the further proviso that in a group --CH $_2$ --A as a meaning of R $_1$ or R $_2$, A is other than 1-imidazolyl when X is bromine, cyano or carbamoyl, and with the proviso that in a group --CH $_2$ --A as a meaning of Y, A is other than 1-imidazolyl when X is halogen or lower alkoxy, R $_1$ is hydrogen and R $_2$ is hydrogen or lower alkyl, and pharmaceutically acceptable salts thereof.

- (1) 7-cyano-4-[1-(1,2,4-triazolyl)methyl]-2,3-dimethylbenzofuran,
- (2) 7-cyano-4-(1-imidazolylmethyl)-2,3-dimethylbenzofuran,
- (3) 7-carbamoyl-4-(1-imidazolylmethyl)-2,3-dimethylbenzofuran,
- 25 (4) 7-N-(cyclohexylmethyl)carbamoyl-4-(1-imidazolylmethyl)-2,3-dimethylbenzofuran.
 - (e) The compounds of formula I as defined in Swiss Patent Application 1339/90-7. These are especially the compounds of formula I

$$R_2$$
 R_1
 R_1
 R_1
 R_1

wherein the dotted line denotes an additional bond or no additional bond, Az is imidazolyl, triazolyl or tetrazolyl bonded via a ring nitrogen atom, each of those radicals being unsubstituted or substituted at carbon atoms by lower alkyl or by aryl-lower alkyl, Z is carboxy, lower alkoxycarbonyl, carbamoyl, N-lower alkylcarbamoyl, N,N-di-lower alkylcarbamoyl, N-arylcarbamoyl, cyano, halogen, hydroxy, lower alkoxy, aryl-lower alkoxy, aryloxy, lower alkyl, trifluoromethyl or aryl-lower alkyl, and R_1 and R_2 , independently of one another, are each hydrogen, lower alkyl, lower alkoxy, hydroxy, halogen or trifluoromethyl; aryl being phenyl or naphthyl each of which is unsubstituted or substituted by one or two substituents from the group consisting of lower alkyl, lower alkoxy, hydroxy, halogen and trifluoromethyl; with the proviso that neither Z nor R_2 is hydroxy in the 8-position, and pharmaceutically acceptable salts thereof.

Individual compounds from that group that may be given special mention are:

- (1) 6-cyano-1-(1-imidazolyl)-3,4-dihydronaphthalene,
- (2) 6-cyano-1-[1-(1,2,4-triazolyl)]-3,4-dihydronaphthalene,
- (3) 6-chloro-1-(1-imidazolyl)-3,4-dihydronaphthalene,
- (4) 6-bromo-1-(1-imidazolyl)-3,4-dihydronaphthalene.
- (f) The compounds of formula I as defined in Swiss Patent Application 3014/90-0.
- 20 These are especially the compounds of formula I

5

10

15

25

$$Z - C \xrightarrow{R_1} R_2 \xrightarrow{R_0} X$$

$$X \xrightarrow{R_1} X$$

$$R_2 \xrightarrow{R_3} R_3$$

wherein Z is a five-membered nitrogen-containing heteroaromatic ting selected from the group 5-isothiazolyl, 5-thiazolyl, 5-isoxazolyl, 5-oxazolyl, 5-(1,2,3-thiadiazolyl), 5-(1,2,3-oxadiazolyl), 3-(1,2,5-thiadiazolyl), 3-(1,2,5-oxadiazolyl), 4-isothiazolyl, 4-isoxazolyl, 4-(1,2,3-thiadiazolyl), 4-(1,2,3-oxadiazolyl), 2-(1,3,4-thiadiazolyl), 2-(1,3,4-oxadiazolyl), 5-(1,2,4-thiadiazolyl) and 5-(1,2,4-oxadiazolyl); R and R_0 are hydrogen; or R and R_0 together are a benzo group that is unsubstituted or substituted by lower alkyl, lower

alkoxy, hydroxy, halogen or by trifluoromethyl; R_1 is hydrogen, hydroxy, chlorine or fluorine; R_3 is hydrogen; R_2 is hydrogen, lower alkyl or phenyl that is unsubstituted or substituted by lower alkyl, lower alkoxy, hydroxy, halogen, trifluoromethyl or by cyano; or R_1 and R_2 together are methylidene; or R_2 and R_3 together are $-(CH_2)_3$ --; or R_1 and R_2 and R_3 together are a group = $CH--(CH_2)_2$ -- wherein the single bone is linked to the benzene ring; X is cyano; and X may also be halogen when R_2 and R_3 together are -- $(CH_2)_3$ -- or R_1 and R_3 together are a group = $CH--(CH_2)_2$ --; and pharmaceutically acceptable salts thereof.

Individual compounds from that group that may be given special mention are:

- 10 (1) $4-[\alpha-(4-cyanophenyl)-\alpha-hydroxy-5-isothiazolylmethyl]-benzonitrile.$
 - (2) $4-[\alpha-(4-cyanophenyl)-5-isothiazolylmethyl]-benzonitrile,$
 - (3) $4-[\alpha-(4-cyanophenyl)-5-thiazolylmethyl]-benzonitrile,$
 - (4) 1-(4-cyanophenyl)-1-(5-thiazolyl)-ethylene,

5

- (5) 6-cyano-1-(5-isothiazoly!)-3,4-dihydronaphthalene,
- 15 (6) 6-cyano-1-(5-thiazolyl)-3,4-dihydronaphthalene.
 - (g) The compounds of formula VI as defined in Swiss Patent Application 3014/90-0. These are especially the compounds of formula VI

$$Z - C - V_{1} - V_{2}$$

$$R_{1} - V_{2}$$

$$R_{2} - V_{3}$$

$$R_{3} - V_{2}$$

$$R_{3} - V_{3}$$

$$R_{4} - V_{2}$$

$$R_{5} - V_{2}$$

$$R_{5} - V_{2}$$

20 wherein Z is a five-membered nitrogen-containing heteroaromatic ring selected from the group 5-isothiazolyl, 5-thiazolyl, 5-isoxazolyl, 5-oxazolyl, 5-(1,2,3-thiadiazolyl). 5-(1,2,3oxadiazolyl) 3-(1,2,5-thiadiazolyl), 3-(1,2,5-oxadiazolyl), 4-isothiazolyl. 4-isoxazolyl, 4-(1,2,3-thiadiazolyl), 4-(1,2,3-oxadiazolyl), 2-(1,3,4-thiadiazolyl), 2-(1,3,4-oxadiazolyl), 5-(1,2,4-thiadiazolyl) and 5-(1,2,4-oxadiazolyl); R and R_0 are each hydrogen; or R and R_0 25 together are a benzo group that is unsubstituted or substituted by lower alkyl, lower alkoxy, hydroxy, halogen or by trifluoromethyl; R₁ is hydrogen, hydroxy, chlorine or fluorine; R_3 is hydrogen; R_2 is hydrogen, lower alkyl or phenyl that is unsubstituted or substituted by lower alkyl, lower alkoxy, hydroxy, halogen, trifluoromethyl, aryl-lower alkoxy or by aryloxy; or R₁ and R₂ together are methylidene, and W₂ is halogen, hydroxy, 30 lower alkoxy, aryl-lower alkoxy or aryloxy; aryl in each case being phenyl that is unsubstituted or substituted by lower alkyl, lower alkoxy, hydroxy, halogen or by trifluoromethyl; and pharmaceutically acceptable salts thereof.

- (1) bis(4,4'-bromophenyl)-(5-isothiazolyl)methanol,
- (2) bis(4,4'-bromophenyl)-(5-isothiazolyl)methane,
- (3) bis(4,4'-bromophenyl)-(5-thiazolyl)methanol,
- (4) bis(4,4'-bromophenyl)-(5-thiazolyl)methane,

10

15

20

25

30

5 (h) The compounds of formula I as defined in Swiss Patent Application 3923/90-4.
These are especially the compounds of formula I

$$Z - C \xrightarrow{R_1 \\ R} X$$

$$R_3$$
(I)

wherein Z is imidazolyl, triazolyl, tetrazolyl, pyrrolyl, pyrazolyl, indolyl, isoindolyl, benzimidazolyl, benzopyrazolyl, benzotriazolyl, pyridyl, pyrimidyl, pyrazinyl, pyridazinyl. triazinyl, quinolinyl or isoquinolinyl, all those radicals being bonded via their heterocyclic rings and all those radicals being unsubstituted or substituted by lower alkyl, hydroxy, lower alkoxy, halogen or by trifluoromethyl: R₁ and R₂, independently of one another, are each hydrogen or lower alkyl; or R₁ and R₂ together are C₃ -C₄ alkylene, or a benzo group that is unsubstituted or substituted as indicated below for aryl; R is hydrogen, lower alkyl, aryl or heteroaryl, and X is cyano, carbamoyl, N-lower alkylcarbamoyl, N,N-di-lower alkylcarbamoyl, N,N-lower alkylenecarbamoyl; N,N-lower alkylenecarbamoyl interrupted by --O--, --S-- or --NR"--, wherein R" is hydrogen, lower alkyl or lower alkanoyl; Ncycloalkylcarbamoyl, N-(lower alkyl-substituted cycloalkyl)-carbamoyl, N-cycloalkyl-lower alkylcarbamoyl, N-(lower alkyl-substituted cycloalkyl)-lower alkylcarbamoyl, N-aryl-lower alkylcarbamoyl, N-arylcarbamoyl, N-hydroxycarbamoyl, hydroxy, lower alkoxy, aryl-lower alkoxy or aryloxy; and wherein X is also halogen when Z is imidazolyl, triazolyl, tetrazolyl, pyrrolyl, pyrazolyl, indolyl, isoindolyl, benzimidazolyl, benzopyrazolyl or benzotriazolyl; wherein aryl is phenyl or naphthyl, these radicals being unsubstituted or substituted by from 1 to 4 substituents from the group consisting of lower alkyl, lower alkenyl, lower alkynyl, lower alkylene (linked to two adjacent carbon atoms), C3 -C8 cycloalkyl, phenyllower alkyl, phenyl; lower alkyl that is substituted in turn by hydroxy, lower alkoxy, phenyllower alkoxy, lower alkanoyloxy, halogen, amino, lower alkylamino, di-lower alkylamino, mercapto, lower alkylthio, lower alkylsulfinyl, lower alkylsulfonyl, carboxy, lower alkoxycarbonyl, carbamoyl, N-lower alkylcarbamoyl, N,N-di-lower alkylcarbamoyl and/or by cyano; hydroxy; lower alkoxy, halo-lower alkoxy, phenyl-lower alkoxy, phenoxy, lower alkenyloxy, halo-lower alkenyloxy, lower alkynyloxy, lower alkylenedioxy (linked to two

5

10

15

20

25

30

35

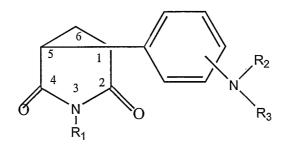
adjacent carbon atoms), lower alkanoyloxy, phenyl-lower alkanoyloxy, phenylcarbonyloxy, mercapto, lower alkylthio, phenyl-lower alkylthio, phenylthio, lower alkylsulfinyl, phenyllower alkylsulfinyl, phenylsulfinyl, lower alkylsulfonyl, phenyl-lower alkylsulfonyl, phenylsulfonyl, halogen, nitro, amino, lower alkylamino, C₃ -C₈ cycloalkylamino, phenyllower alkylamino, phenylamino, di-lower alkylamino, N-lower alkyl-N-phenylamino, Nlower alkyl-N-phenyl-lower alkylamino; lower alkyleneamino or lower alkyleneamino interrupted by --O--, --S-- or --NR"-- (wherein R" is hydrogen, lower alkyl or lower alkanoyl); lower alkanoylamino, phenyl-lower alkanoylamino, phenylcarbonylamino, lower alkanoyl, phenyl-lower alkanoyl, phenylcarbonyl, carboxy, lower alkoxycarbonyl, carbamoyl, N-lower alkylcarbamoyl, N,N-di-lower alkylcarbamoyl, N,N-lower alkylenecarbamoyl; N,N-lower alkylenecarbamoyl interrupted by --O--, --S-- or --NR"--, wherein R" is hydrogen, lower alkyl or lower alkanoyl; N-cycloalkylcarbamoyl, N-(lower alkyl-substituted cycloalkyl)-carbamoyl, N-cycloalkyl-lower alkylcarbamoyl, N-(lower alkyl-substituted cycloalkyl)-lower alkylcarbamoyl, N-hydroxycarbamoyl, Nphenyl-lower alkylcarbamoyl, N-phenylcarbamoyl, cyano, sulfo, lower alkoxysulfonyl, sulfamoyl, N-lower alkylsulfamoyl, N,N-di-lower alkylsulfamoyl and N-phenylsulfamoyl; the phenyl groups occurring in the substituents of phenyl and naphthyl in turn being unsubstituted or substituted by lower alkyl, lower alkoxy, hydroxy, halogen and/or by trifluoromethyl; wherein heteroaryl is indolyl, isoindolyl, benzimidazolyl, benzopyrazolyl, benzotriazolyl, benzo[b]furanyl, benzo[b]thienyl, benzoxazolyl or benzothiazolyl, those radicals being unsubstituted or substituted by from 1 to 3 identical or different substituents selected from lower alkyl, hydroxy, lower alkoxy, halogen, cyano and trifluoromethyl; and pharmaceutically acceptable salts thereof.

Those compounds are especially the compounds of formula I whereto Z is 1-imidazolyl, 1-(1,2,4-triazolyl), 1-(1,3,4-triazolyl), 1-(1,2,3-triazolyl), 1-tetrazolyl, 2-tetrazolyl, 3-pyridyl, 4-pyridyl, 4-pyrimidyl, 5-pyrimidinyl or 2-pyrazinyl; R₁ and R₂, independently of one another, are each hydrogen or lower alkyl; or R.₁ and R₂ together are 1,4-butylene or a benzo group; R is lower alkyl; phenyl that is unsubstituted or substituted by cyano, carbamoyl, halogen, lower alkyl, trifluoromethyl, hydroxy, lower alkoxy or by phenoxy; or benzotriazolyl or benzo[b]furanyl, the last two radicals being unsubstituted or substituted by from 1 to 3 identical or different substituents selected from lower alkyl, halogen and cyano; and X is cyano or carbamoyl; and wherein X is also halogen when Z is 1-imidazolyl, 1-(1,2,4-triazolyl), 1-(1,3,4-triazolyl), 1-(1,2,3-triazolyl), 1-tetrazolyl 2-tetrazolyl; and pharmaceutically acceptable salts thereof.

Individual compounds that may be given special mention here are:

- (1) $4-[\alpha-4-cyanophenyl]-\alpha-fluoro-1-(1,2,4-triazolyl)methyl]-benzonitrile,$
- (2) $4-[\alpha-(4-cyanophenyl)-\alpha-fluoro-(2-tetrazolyl)methyl]-benzonitrile,$
- (3) $4-[\alpha-(4-cyanophenyl)-\alpha-fluoro-(1-tetrazolyl)methyl]-benzonitrile,$

- (4) $4-[\alpha-(4-cyanophenyl)-\alpha-fluoro-(1-imidazolyl)methyl]-benzonitrile,$
- (5) 1-methyl-6- $[\alpha$ -(4-chlorophenyl)- α -fluoro-1-(1,2,4-triazolyl)methyl]-benzotriazole,
- (6) 4-[α -(4-cyanophenyl)- α -fluoro-1-(1,2,3-triazolyl)methyl]-benzo nitrile,
- 5 (7) 7-cyano-4-[α -(4-cyanophenyl)- α -fluoro-1-(1,2,4-triazolyl)methy l]-2,3-dimethylbenzo[b]furan,
 - (8) 4-[α -(4-bromophenyl)- α -fluoro-1-(1,2,4-triazolyl)methyl]-benzo nitrile,
 - (9) $4-[\alpha-(4-cyanophenyl)-\alpha-fluoro-(5-pyrimidyl)methyl]-benzonitrile,$
- 10 (10) 4- $[\alpha$ -(4-bromophenyl)- α -fluoro-(5-pyrimidyl)methyl]-benzonitrile,
 - (11) 4-[α -(4-cyanophenyl)- α -fluoro-(3-pyridyl)methyl]-benzonitrile,
 - (12) 7-bromo-4-[α -(4-cyanophenyl)- α -fluoro-(1-imidazolyl)methyl]-2, 3-dimethylbenzo[b]furan,
 - (13) 7-bromo-4-[α -(4-cyanophenyl)- α -fluoro-1-(1,2,4-triazolyl)methy
- 15 l]-2,3-dimethylbenzo[b]furan,
 - (14) $4-[\alpha-(4-cyanophenyl)-\alpha-fluoro-(5-pyrimidyl)methyl]-benzonitrile,$
 - (15) 4- $[\alpha$ -(4-bromophenyl)- α -fluoro-(5-pyrimidyl)methyl]-benzonitrile,
 - (16) $4-[\alpha-(4-cyanophenyl)-1-(1,2,3-triazolyl)methyl]-benzonitrile,$
 - (17) 2,3-dimethyl-4-[α -(4-cyanophenyl)-1-(1,2,4-triazolyl)methyl]-7-cyano
- 20 -benzo[b]furan,
 - (18) $4-[\alpha-(4-cyanophenyl)-(5-pyrimidyl)methyl]-benzonitrile,$
 - (19) 4- $[\alpha$ -(4-bromophenyl)-(5-pyrimidyl)methyl]-benzonitrile,
 - (20) 2.3-dimethyl-4- $[\alpha$ -(4-cyanophenyl)-(1-imidazolyl)methyl]-7-bromo-benzo[b]furan,
 - (21) 2,3-dimethyl-4- $[\alpha-(4-cyanophenyl)-1-(1,2,4-triazolyl)$ methyl]-7-bromo-benzo-[b]furan.
- 25 (i) The compounds of formula I as defined in EP-A-114 033. These are especially the compounds of formula I



wherein R_1 is hydrogen, R_2 is hydrogen, sulfo, C_1 - C_7 alkanoyl or C_1 - C_7 alkanesulfonyl and R_3 is hydrogen, or wherein R_1 is C_1 - C_{12} alkyl, C_2 - C_{12} alkenyl, C_2 - C_7 alkynyl, C_3 - C_{10} cycloalkyl, C_3 - C_{10} cycloalkenyl, C_3 - C_6 cycloalkyl- C_1 - C_4 alkyl, C_3 - C_6 cycloalkyl- C_2 - C_4

alkenyl or C_3 - C_6 cycloalkenyl- C_1 - C_4 alkyl, R_2 is hydrogen, C_1 - C_7 alkyl, sulfo, C_1 - C_7 alkanesulfonyl and R_3 is hydrogen or C_1 - C_7 alkyl, and salts of those compounds.

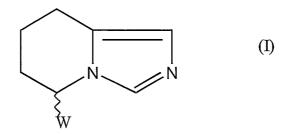
Individual compounds from that group that may be given special mention are:

- 5 (1) 1-(4-aminophenyl)-3-methyl-3-azabicyclo[3.1.0]hexane-2,4-dione,
 - (2) 1-(4-aminophenyl)-3-n-propyl-3-azabicyclo[3.1.0]hexane-2,4-dione,
 - (3) 1-(4-aminophenyl)-3-isobutyl-3-azabicyclo[3.1.0]hexane-2,4-dione,
 - (4) 1-(4-aminophenyl)-3-n-heptyl-3-azabicyclo[3.1.0]hexane-2,4-dione,
 - (5) 1-(4-aminophenyl)-3-cyclohexylmethyl-3-azabicyclo[3.1.0]hexane-2,4-dione.
- 10 (j) The compounds of formula I as defined in EP-A-166 692. These are especially the compounds of formula I

$$R_4$$
 R_2
 R_3
 R_3
 R_3

wherein R₁ is hydrogen, alkyl having from 1 to 12 carbon atoms, alkenyl having from 2 to 12 carbon atoms, lower alkynyl, cycloalkyl or cycloalkenyl each having from 3 to 10 carbon atoms, cycloalkyl-lower alkyl having from 4 to 10 carbon atoms, cycloalkyl-lower alkenyl having from 5 to 10 carbon atoms, cycloalkenyl-lower alkyl having from 4 to 10 carbon atoms, or aryl having from 6 to 12 carbon atoms or aryl-lower alkyl having from 7 to 15 carbon atoms, each of which is unsubstituted or substituted by lower alkyl, hydroxy, lower alkoxy, acyloxy, amino, lower alkylamino, di-lower alkylamino, acylamino amino or by halogen, R₂ is hydrogen, lower alkyl, sulfo, lower alkanoyl or lower alkanesulfonyl, sulfonyl, R₃ is hydrogen or lower alkyl and R₄ is hydrogen, lower alkyl, phenyl or phenyl substituted by --N(R₂)(R₃), and salts thereof, radicals described as "lower" containing up to and including 7 carbon atoms.

- (1) 1-(4-aminophenyl)-3-n-propyl-3-azabicyclo[3.1.1]heptane-2,4-dione,
- (2) 1-(4-aminophenyl)-3-methyl-3-azabicyclo[3.1.1]heptane-2,4-dione,
- (3) 1-(4-aminophenyl)-3-n-decyl-3-azabicyclo[3.1.1]heptane-2,4-dione,
- 30 (4) 1-(4-aminophenyl)-3-cyclohexyl-3-azabicyclo[3.1.1]heptane-2,4-dione,
 - (5) 1-(4-aminophenyl)-3-cyclohexylmethyl-3-azabicyclo[3.1.1]heptane-2,4-dione.
 - (k) The compounds of formula I as defined in EP-A-356 673. These are especially the compounds of formula I



wherein W (α) is a 2-naphthyl or 1-anthryl radical, wherein each benzene ring is unsubstituted or substituted by a substituent selected from halogen, hydroxy, carboxy, cyano and nitro; or (.beta.) is 4-pyridyl, 2-pyrimidyl or 2-pyrazinyl, each of those radicals being unsubstituted or substituted by a substituent selected from halogen, cyano, nitro, C₁ -C₄ alkoxy and C₂ -C₅ alkoxycarbonyl; and pharmaceutically acceptable salts thereof. Individual compounds from that group that may be given special mention are:

- (1) 5-(2'-naphthyl)-5,6,7,8-tetrahydroimidazo[1,5-a]pyridine,
- 10 (2) 5-(4'-pyridyl)-5,6,7,8-tetrahydroimidazo[1,5-a]pyridine.
 - (I) The compounds of formula I or Ia as defined in EP-A-337 929. These are especially the compounds of formula I/Ia

$$\begin{array}{c|c} & & & & & & \\ & & & & & \\ & & & & & \\ & & & & & \\ & & & & & \\ & & & & & \\ & & & & & \\ & & & & & \\ & & & & & \\ & & & & & \\ & & & & \\ & & & & \\ & & & & \\ & & & & \\ & & & \\ & & & \\ & & & \\ & & & \\ & & & \\ & & & \\ & \\ & & \\ & & \\ & \\ & & \\ & & \\ & & \\ & & \\ & & \\ & & \\ & & \\ & & \\ & & \\ & & \\ &$$

15

20

5

wherein R_1 is hydrogen, methyl, ethyl, propyl, propenyl, isopropyl, butyl, hexyl, octyl, decyl, cyclopentyl, cyclopentyl, cyclopentylmethyl, cyclohexylmethyl or benzyl, R_2 is benzyloxy, 3-bromo-, 4-bromo-, 4-chloro-, 2,3-, 2,4-, 4,5- or 4,6-dichloro-benzyloxy, and R_3 is cyano; C_2 - C_{10} alkanoyl that is unsubstituted or mono- or poly-substituted by halogen, methoxy, amino, hydroxy and/or by cyano; benzoyl that is unsubstituted or substituted by one or more substituents from the group halogen, C_1 - C_4 alkyl, methoxy, amino, hydroxy and cyano; carboxy, (methoxy, ethoxy or butoxy)-carbonyl, carbamoyl, N-isopropylcarbamoyl, N-phenylcarbamoyl, N-pyrrolidylcarbonyl, nitro or amino; and salts thereof.

- (1) 4-(2,4-dichlorobenzyloxy)-3-[1-(1-imidazolyl)-butyl]-benzonitrile,
- (2) (4-(4-bromobenzyloxy)-3-[1-(1-imidazolyl)-butyl]-phenyl pentyl ketone,
- (3) 4-(4-bromobenzyloxy)-3-[1-(1-imidazolyl)-butyl]-benzanilide,
- (4) 4-(4-bromobenzyloxy)-3-[1-(1-imidazolyl)-butyl]-benzoic acid,
- 30 (5) 3-(2,4-dichlorobenzyloxy)-4-[1-(1-imidazolyl)-butyl]-benzonitrile,

- (6) 3-(2,4-dichlorobenzyloxy)-4-[1-(1-imidazolyl)-butyl]-benzoic acid methyl ester,
- (7) 3-(2,4-dichlorobenzyloxy)-4-[1-(1-imidazolyl)-butyl]-benzoic acid,
- (8) 3-(3-bromobenzyloxy)-4-[1-(1-imidazolyl)-butyl]-benzonitrile,
- (9) 4-(3-bromobenzyloxy)-3-[1-(1-imidazolyl)-butyl]-benzonitrile,
- 5 (10) 3-(4-bromobenzyloxy)-4-[1-(1-imidazolyl)-butyl]-benzoic acid,
 - (11) 3-(4-bromobenzyloxy)-4-[1-(1-imidazolyl)-butyl]-benzanilide,
 - (12) 3-(4-bromobenzyloxy)-4-[1-(1-imidazolyl)-butyl]-phenyl pentyl ketone,
 - (13) 4-(4-bromobenzyloxy)-3-[1-(1-imidazolyl)-butyl]-benzonitrile,
 - (14) 3-(4-bromobenzyloxy)-4-[1-(1-imidazolyl)-butyl]-benzonitrile,
- 10 (15) 4-nitro-2-[1-(1-imidazolyl)-butyl]-phenyl-(2,4-dichlorobenzyl) ether,
 - (16) 4-amino-2-[1-(1-imidazolyl)-butyl]-phenyl-(2,4-dichlorobenzyl) ether,
 - $(17)\ (2,4-dichlorobenzyl)-[2-(1-imidazolyl-methyl)-4-nitrophenyl] ether.$
 - (m) The compounds of formula I as defined in EP-A-337 928. These are especially the compounds of formula I

15

20

25

$$\begin{array}{c|c}
 & R_1 & R_2 \\
 & R_3 & R_3
\end{array}$$

wherein R_1 is hydrogen, methyl, ethyl, propyl, propenyl, isopropyl, butyl, hexyl, octyl, decyl, cyclopentyl, cyclohexyl, cyclohexyl, cyclohexylmethyl or benzyl, R_2 is hydrogen, halogen, cyano, methyl, hydroxymethyl, cyanomethyl, methoxymethyl, pyrrolidinylmethyl, carboxy, (methoxy, ethoxy or butoxy)-carbonyl, carbamoyl, N-isopropylcarbamoyl, N-phenylcarbamoyl, N-pyrrolidylcarbonyl; C_2 - C_{10} alkanoyl that is unsubstituted or mono- or poly-substituted by halogen, methoxy, ethoxy, amino, hydroxy and/or by cyano; or benzoyl that is unsubstituted or substituted by one or more substituents from the group halogen, C_1 - C_4 alkyl, methoxy, ethoxy, amino, hydroxy and cyano, R_3 is hydrogen, benzyloxy, 3-bromo-, 4-bromo-, 4-chloro-, 2,3-, 2,4-, 4,5- or 4,6-dichlorobenzyloxy, and X is --CH=N--; --CH=N(--O)--or --S--; and salts thereof.

- (1) 5-[1-(1-imidazolyl)-butyl]-thiophene-2-carbonitrile,
- 30 (2) 2-[1-(1-imidazolyl)-butyl]-thiophene-4-carbonitrile,
 - (3) 2-[1-(1-imidazolyl)-butyl]-4-bromo-thiophene,
 - (4) 2-[1-(1-imidazolyl)-butyl]-5-bromo-thiophene,
 - (5) 5-[1-(1-imidazolyl)-butyl]-2-thienyl pentyl ketone,
 - (6) 5-[1-(1-imidazolyl)-butyl]-2-thienyl ethyl ketone,

- (7) 5-(4-chlorobenzyloxy)-4-[1-(1-imidazolyl)-pentyl]-pyridine-2-carbonitrile,
- (8) 3-(4-chlorobenzyloxy)-4-[1-(1-imidazolyl)-pentyl]-pyridine-2-carbonitrile,
- (9) 3-(4-chlorobenzyloxy)-4-[1-(1-imidazolyl)-pentyl]-pyridine-N-oxide,
- (10) 3-(4-chlorobenzyloxy)-4-[1-(1-imidazolyl)-pentyl]-pyridine.
- 5 (n) The compounds of formula I as defined in EP-A-340 153. These are especially the compounds of formula I

$$\begin{array}{c|c}
 & R_1 \\
 & R_2
\end{array}$$

10 wherein R₁ is hydrogen, methyl, ethyl, propyl, propenyl, isopropyl, butyl, hexyl, octyl, decyl, cyclopentyl, cyclohexyl, cyclopentylmethyl, cyclohexylmethyl or benzyl, and R2 is a radical from the group methyl, ethyl, propyl, benzyl, phenyl and ethenyl that is substituted by hydroxy, cyano, methoxy, butoxy, phenoxy, amino, pyrrolidinyl, carboxy, lower alkoxycarbonyl or by carbamoyl; or R₂ is formyl or derivatised formyl that can be obtained 15 by reaction of the formyl group with an amine or amine derivative from the group hydroxylamine, O-methylhydroxylamine, O-ethylhydroxylamine, O-allylhydroxylamine, Obenzylhydroxylamine, O-4-nitrobenzyloxyhydroxylamine, O-2,3,4,5,6pentafluorobenzyloxyhydroxylamine, semicarbazide, thiosemicarbazide, ethylamine and aniline; acetyl, propionyl, butyryl, valeryl, caproyl; benzoyl that is unsubstituted or substituted by one or more substituents from the group halogen, C₁ -C₄ -alkyl, methoxy, 20 amino, hydroxy and cyano; carboxy, (methoxy, ethoxy or butoxy)carbonyl, carbamoyl, Nisopropylcarbamoyl, N-phenylcarbamoyl or N-pyrrolidylcarbonyl; and salts thereof.

- 25 (1) 4-(1-(1-imidazolyl)-butyl)-benzoic acid methyl ester,
 - (2) 4-(1-(1-imidazolyl)-butyl)-benzoic acid butyl ester,
 - (3) 4-(1-(1-imidazolyl)-butyl)-phenyl-acetonitrile,
 - (4) 4-(1-(1-imidazolyl)-butyl)-benzaldehyde,
 - (5) 4-(1-(1-imidazolyl)-butyl)-benzyl alcohol,
- 30 (6) {4-[1-(1-imidazolyl)-butyl]-phenyl }-2-propyl ketone,
 - (7) 4-[1-(1-imidazolyl)-butyl]-phenyl propyl ketone,
 - (8) 4-[1-(1-imidazolyl)-butyl]-phenyl butyl ketone,
 - (9) 4-[1-(1-imidazolyl)-butyl]-phenyl pentyl ketone,
 - (10) 4-[1-(1-imidazolyl)-butyl]-phenyl hexyl ketone.

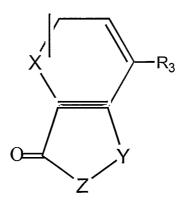
(o) The compounds of formula I as defined in DE-A-4 014 006. These are especially the compounds of formula I

$$\begin{array}{c|c}
 & N \\
 & N \\
 & R_1 - C - R_2 \\
 & W
\end{array}$$
(I)

5

10

wherein A is an N-atom or a CH radical and W is a radical of the formula



wherein X is an oxygen or a sulfur atom or a --CH=CH-- group and Y is a methylene group, an oxygen or a sulfur atom and Z is a --(CH₂)_n -- group wherein n=1, 2 or 3 and either

- a) R_3 in W is a hydrogen atom and R_1 and R_2 , independently of one another, are each a hydrogen atom, a C_1 -- to C_{10} alkyl group or a C_3 -- to C_7 cycloalkyl group, or
- b) R_2 is as defined under a) and R_1 together with R_3 forms a --(CH_2)_m -- group wherein 15 m=2, 3, or 4, and their pharmaceutically acceptable addition salts with acids.

- (1) 5-[1-(1-imidazolyl)-butyl]-1-indanone,
- (2) 7-[1-(1-imidazolyl)-butyl]-1-indanone,
- (3) 6-[1-(1-imidazolyl)-butyl]-1-indanone,
- 20 (4) 6-(1-imidazolyl)-6,7,8,9-tetrahydro-1H-benz[e]inden-3(2H)-one,
 - (5) 2-[1-(1-imidazolyl)-butyl]-4,5-dihydro-6-oxo-cyclopenta[b]-thiophene,
 - (6) 6-[1-(1-imidazolyl)-butyl]-3,4-dihydro-2H-naphthalen-1-one,
 - (7) 2-[1-(1-imidazolyl)-butyl]-6,7-dihydro-5H-benzo[b]thiophen-4-one,
 - (8) 6-[1-(1-imidazolyl)-butyl]-2H-benzo[b]furan-3-one,
- 25 (9) 5-[cyclohexyl-(1-imidazolyl)-methyl]-1-indanone,

- (10) 2-[1-(1-imidazolyl)-butyl]-4,5-dihydro-6H-benzo[b]thiophen-7-one,
- (11) 5-[1-(1-imidazolyl)-1-propyl-butyl]-1-indanone,
- (12) 2-[1-(1-imidazolyl)-butyl]-4,5-dihydro-6H-benzo[b]thiophen-7-one,
- (13) 2-[1-(1-imidazolyl)-butyl]-4,5-dihydro-6-oxo-cyclopenta[b]-thiophene,
- 5 (14) 5-(1-imidazolylmethyl)-1-indanone,
 - (15) 5-[1-(1,2,4-triazolyl)-methyl]-1-indanone.
 - (p) The compounds of formula I as disclosed in DE-A-3 926 365. These are especially the compounds of formula I

$$\begin{array}{c|c}
 & C=W \\
 & X
\end{array}$$

$$\begin{array}{c|c}
 & X
\end{array}$$

10

15

wherein W' is a cyclopentylidene, cyclohexylidene, cycloheptylidene or 2-adamantylidene radical, X is the grouping --CH=CH--, an oxygen or a sulfur atom, and Y and Z, independently of one another, are each a methine group (CH) or a nitrogen atom, and their pharmaceutically acceptable addition salts with acids.

Individual compounds from that group that may be given special mention are:

- (1) 4-[1-cyclohexylidene-1-(imidazolyl)-methyl]-benzonitrile,
- (2) 4-[1-cyclopentylidene-1-(imidazolyl)-methyl]-benzonitrile,
- (3) 4-[1-cycloheptylidene-1-(imidazolyl)-methyl]-benzonitrile,
- 20 (4) 4-[2-adamantylidene-1-(imidazolyl)-methyl]-benzonitrile,
 - (5) 4-[1-cyclohexylidene-1-(1,2,4-triazolyl)-methyl]-benzonitrile,
 - (6) 4-[1-cyclopentylidene-1-(1,2,4-triazolyl)-methyl]-benzonitrile,
 - (7) 4-[1-cycloheptylidene-1-(1,2,4-triazolyl)-methyl]-benzonitrile,
 - (8) 4-[2-adamantylidene-1-(1,2,4-triazolyl)-methyl]-benzonitrile,
- 25 (9) 4-[1-cyclohexylidene-1-(1,2,3-triazolyl)-methyl]-benzonitrile,
 - (10) 4-[1-cyclopentylidene-1-(1,2,3-triazolyl)-methyl]-benzonitrile,
 - (11) 5-[cyclohexylidene-1-imidazolylmethyl]-thiophene-2-carbonitrile.
 - (q) The compounds of formula I as defined in DE-A-3 740 125. These are especially the compounds of formula I

$$X$$
 N
 R_1
 C
 CH_2
 NH
 $CO-R_3$
 R_2

wherein X is CH or N, R_1 and R_2 are identical or different and are each phenyl or halophenyl, and R_3 is C_1 - C_4 alkyl; C_1 - C_4 alkyl substituted by CN, C_1 - C_4 alkoxy, benzyloxy or by C_1 - C_4 alkoxy-(mono-, di- or tri-)ethyleneoxy; C_1 - C_4 alkoxy, phenyl; phenyl that is substituted by halogen or by cyano; a C_5 - C_7 cycloalkyl group that is optionally condensed by benzene, or is thienyl, pyridyl or 2- or 3-indolyl; and acid addition salts thereof.

An individual compound from that group that may be given special mention is:

10 (1) 2,2-bis(4-chlorophenyl)-2-(1H-imidazol-1-yl)-1-(4-chlorobenzoyl-amino) ethane.

5

15

20

25

(r) The compounds of formula I as defined in EP-A-293 978. These are especially the compounds of formula I

$$\begin{array}{c|c}
R \\
A_2 & A_3 \\
A_1 & A_4 \\
R_1 - CH & N \\
R_3
\end{array}$$
(I)

pharmaceutically acceptable salts and stereochemically isomeric forms thereof, wherein - $A_1 = A_2 - A_3 = A_4 - i$ is a divalent radical selected from --CH=N--CH=CH--, --CH=N--CH=N--CH=N--A₁ = $A_2 - A_3 = A_4 - i$ is a divalent radical selected from --CH=N--CH=CH--, --CH=N--CH=N--CH=N--CH=N--A₁ = $A_1 - A_2 - A_3 = A_4 - i$ is a divalent radical selected from --CH=N--CH=CH--, --CH=N--CH-N--CH=N--C

benzimidazolyl, (1,1'-biphenyl)-4-yl or by 2,3-dihydro-2-oxo-1H-benzimidazolyl; and R_3 is hydrogen, nitro, amino, mono- or di-(C_1 - C_6 alkyl)amino, halogen, C_1 - C_6 alkyl, hydroxy or C_1 - C_6 alkoxy; wherein Ar₁ is phenyl, substituted phenyl, naphthyl, pyridyl, aminopyridyl, imidazolyl, triazolyl, thienyl, halothienyl, furanyl, C_1 - C_6 alkylfuranyl, halofuranyl or

thiazolyl; wherein Ar₂ is phenyl, substituted phenyl or pyridyl; and wherein "substituted phenyl" is phenyl that is substituted by up to 3 substituents in each case selected independently of one another from the group consisting of halogen, hydroxy, hydroxymethyl, trifluoromethyl, C₁ -C₆ alkyl, C₁ -C₆ alkoxy, C₁ -C₆ alkoxycarbonyl, carboxy, formyl, hydroxyiminomethyl, cyano, amino, mono- and di-(C₁ -C₆ alkyl)amino and nitro.

Individual compounds from that group that may be given special mention are:

- (1) 6-[(1H-imidazol-1-yl)-phenylmethyl]-1-methyl-1H-benzotriazole,
- (2) 6-[(4-chlorophenyl)(1H-1,2,4-triazol-1-yl)methyl]-1-methyl-1H-benzotriazole.
- (s) The compounds of formula II as defined in EP-A-250 198, especially
- 15 (1) 2-(4-chlorophenyl)-1,1-di(1,2,4-triazol-1-ylmethyl)ethanol,
 - (2) 2-(4-fluorophenyl)-1,1-di(1,2,4-triazol-1-ylmethyl)ethanol,
 - (3) 2-(2-fluoro-4-trifluoromethylphenyl)-1,1-di(1,2,4-triazol-1-ylmethyl)ethanol,
 - (4) 2-(2,4-dichlorophenyl)-1,1-di(1,2,4-triazol-1-ylmethyl)ethanol,
 - (5) 2-(4-chlorophenyl)-1,1-di(1,2,4-triazol-1-ylmethyl)-ethanol,
- 20 (6) 2-(4-fluorophenyl)-1,1-di(1,2,4-triazol-1-yl-methyl)ethanol.

25

- (t) The compounds of formula I as defined in EP-A-281 283, especially
- (1) (1R*2R*)-6-fluoro-2-(4-fluorophenyl)-1,2,3,4-tetrahydro-1-(1H-1,2,4-triazo l-1-yl-methyl)naphthalene,
- (2) (1 R *,2R *)-6-fluoro-2-(4-fluorophenyl)-1,2,3,4-tetrahydro-1-(1H-imidazolylmethyl)-naphthalene,
- (3) (1R*,2R*)- and (1R*,2S*)-2-(4-fluorophenyl)-l,2,3,4-tetrahydro-1-(1H-1,2,4-triazol-1-ylmethyl)naphthalene-6-carbonitrile,
- (4) (1R*,2R*)- and (1R*,2S*)-2-(4-fluorophenyl)-l,2,3,4-tetrahydro-1-(1H-imidazolylmethyl)naphthalene-6-carbonitrile,
- 30 (5) (1R*,2R*)- and (1R*,2S*)-1,2,3,4-tetrahydro-1-(1H-1,2,4-triazol-1-ylmethyl)-naphthalene-2,6-dicarbonitrile,
 - (6) (1R*,2R*)- and (1R*,2S*)-1,2,3,4-tetrahydro-1-(1H-imidazol-1-ylmethyl)naphthalene-2,6-dicarbonitrile,
 - (7) (1R*,2S*)-2-(4-fluorophenyl)-1,2,3,4-tetrahydro-1-(5-methyl-1H-imidazolyl-methyl)naphthalene-6-carbonitrile.
 - (u) The compounds of formula I as defined in EP-A-296 749, especially
 - (1) 2,2'-[5-(1H-1,2,4-triazol-1-ylmethyl)-1,3-phenylene]di(2-methylpropiononitrile),
 - (2) 2,2'-[5-(imidazol-1-ylmethyl)-1,3-phenylene]di(2 methylpropiononitrile),

- (3) 2-[3-(1-hydroxy-1-methylethyl)-5-(5H-1,2,4-triazol-1-ylmethyl)phenyl]-2-methylpropiononitrile,
- (4) 2,2'-[5-dideuterio(1H-1,2,4-triazol-1-yl)methyl-1,3-phenylene]di(2-trideuteriomethyl-3,3,3-trideuteriopropiononitrile),
- 5 (5) 2,2'-[5-dideuterio(1H-1,2,4-triazol-1-yl)methyl-3-phenylene]di(2methylpropiononitrile).
 - (v) The compounds of formula I as defined in EP-A-299 683, especially
 - (1) (Z)- α -(1,2,4-triazol-1-ylmethyl)stilbene-4,4'-dicarbonitrile,
 - (2) (Z)-4'-chloro- α -(1,2,4-triazol-1-ylmethyl)stilbene-4-carbonitrile,
 - (3) (Z)- α -(1,2,4-triazol-1-ylmethyl)-4'-(trifluoromethyl)stilbene-4-carb
- 10 onitrile,
 - (4) (E)-.beta.-fluoro- α -(1,2,4-triazol-1-ylmethyl)stilbene-4,4'-dicarbon itrile,
 - (5) (Z)-4'-fluoro- α -(imidazol-1-ylmethyl)stilbene-4-carbonitrile,
 - (6) (Z)-2', 4'-dichloro- α -(imidazol-1-ylmethyl)stilbene-4-carbonitrile,
- 15 (7) (Z)-4'-chloro- α -(imidazol-1-ylmethyl)stilbene-4-carbonitrile,
 - (8) (Z)- α -(imidazol-1-ylmethyl)stilbene-4,4'dicarbonitrile,
 - (9) (Z)- α -(5-methylimidazol-1-ylmethyl)stilbene-4,4'-dicarbonitrile,
 - (10) (Z)-2-[2-(4-cyanophenyl)-3-(1,2,4-triazol-1-yl)propenyl]pyridine-5-carbonitrile.
 - (w) The compounds of formula I as defined in EP-A-299 684, especially
- 20 (1) 2-(4-chlorobenzyl)-2-fluoro-1,3-di(1,2,4-triazol-1-yl)propane,
 - (2) 2-fluoro-2-(2-fluoro-4-chlorobenzyl)-1,3-di(1,2,4-triazol-1-yl)propane,
 - (3) 2-fluoro-2-(2-fluoro-4-trifluoromethylbenzyl)-1,3-di(1,2,4-triazol-1-yl)propane,
 - (4) 3-(4-chlorophenyl)-1-(1,2,4-triazol-1-yl)-2-(1,2,4-triazol-1-ylmethyl)butan-2-ol,
 - (5) $2-(4-\text{chloro}-\alpha-\text{fluorobenzyl})-1,3-\text{di}(1,2,4-\text{triazol}-1-\text{yl})$ propan-2-ol,
- 25 (6) 2-(4-chlorobenzyl)-1,3-bis(1,2,4-triazol-1-yl)propane,
 - (7) 4-[2-(4-chlorophenyl)-1,3-di(1,2,4-triazol-1-ylmethyl)ethoxymethyl]-benzonitrile,
 - (8) 1-(4-fluorobenzyl)-2-(2fluoro-4-trifluoromethylphenyl)-1,3-di(1,2,4-triazol-1-yl)-propan-2-ol,
 - (9) 2-(4-chlorophenyl)-1-(4-fluorophenoxy)-1,3-di(1,2,4-triazol-1-yl)propan-2-ol,
- 30 (10) 1-(4-cyanobenzyl)-2-(2,4-difluorophenyl)-1,3di(1,2,4-triazol-1-yl)propan-2-ol,
 - (11) 2-(4-chlorophenyl)-1-phenyl-1,3-di(1,2,4-triazol-1-yl)propan-2-ol.
 - (x) The compounds as defined in claim 1 of EP-A-316 097, especially
 - (1) 1,1-dimethyl-8-(1H-1,2,4-triazol-1-ylmethyl)-2(1H)-naphtho[2,1-b]furanone,
 - (2) 1,2-dihydro1,1-dimethyl-2-oxo-8-(1H-1,2,4-triazol-1-ylmethyl)naphtho[2,1-b]-furan-7-
- 35 carbonitrile,
 - (3) 1,2-dihydro-1,1-dimethyl-2-oxo-8-(1H-1,2,4-triazol-1-ylmethyl)naphtho[2,1-b]-furan-7-carboxamide,
 - (4) 1,2-dihydro-1,1-dimethyl-2-oxo-8-[di(1H-1,2,4-triazol-1-yl

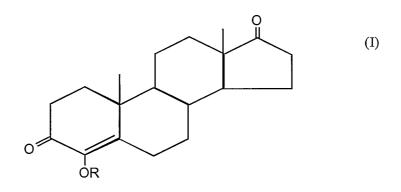
)methyl]naphtho[2,1-b]-furan-7-carbonitrile.

(y) The compounds of formula I as defined in EP-A-354 689, especially

- (1) 4-[2-(4-cyanophenyl)-3-(1,2,4-triazol-1-yl)propyl]benzonitrile,
- (2) 4-[1-(4-chlorobenzyl)-2-(1,2,4-triazol-1-yl)ethyl]benzonitrile,
- 5 (3) 4-[2-(1,2,4-triazol-1-yl)-1-(4-trifluoromethyl]benzyl)ethyl]benzonitrile,
 - (4) 4-[2-(1,2,4-triazol-1-yl)-1-(4-[trifluoromethoxy]benzyl)ethyl]benzonitrile.
 - (z) The compounds of formula (1) as defined in EP-A-354 683, especially
 - (1) 6-[2-(4-cyanophenyl)-3-(1,2,4-triazol-1-yl)-propyl]nicotinonitrile,
 - (2) 4-[1-(1,2,4-triazol-1-yl-methyl)-2-(5-[trifluoromethyl]pyrid-2-yl)ethyl]benzonitrile.

10 Examples of steroidal aromatase inhibitors that may be mentioned are:

(aa) The compounds of formula I as defined in EP-A-181 287. These are especially the compounds of formula I



15

20

wherein R is hydrogen, acetyl, heptanoyl or benzoyl. An individual compound from that group that may be given special mention is:

- (1) 4-hydroxy-4-androstene-3,17-dione.
- (ab) The compounds as defined in the claims of U.S. Pat. No. 4,322,416, especially 10-(2-propynyl)-oestr-4-ene-3,17-dione.
- (ac) The compounds as defined in the claims of DE-A-3 622 841, especially 6-methyleneandrosta-1,4-diene-3,17-dione.
- (ad) The compounds as defined in the claims of GB-A-2 17 1100, especially 4-amino-androsta-1,4,6-triene-3,17-dione.
- 25 Also: (ae) androsta-1,4,6-triene-3,17-dione.

The content of the patent applications mentioned under (a) to (z) and (aa) to (ad), especially the subgroups of compounds disclosed therein and the individual compounds disclosed therein as examples, have been incorporated by reference into the disclosure of the present application.

The general terms used hereinbefore and hereinafter to define the compounds have the following meanings:

Organic radicals designated by the term "lower" contain up to and including 7, preferably up to and including 4, carbon atoms.

Acyl is especially lower alkanoyl.

5

10

15

20

25

30

35

Aryl is, for example, phenyl or 1- or 2-naphthyl, each of which is unsubstituted or substituted by lower alkyl, hydroxy, lower alkoxy, lower alkanoyloxy, amino, lower alkylamino, di-lower alkylamino, lower alkanoylamino or by halogen.

Pharmaceutically acceptable salts of the above-mentioned compounds are, for example, pharmaceutically acceptable acid addition salts or pharmaceutically acceptable metal or ammonium salts.

Pharmaceutically acceptable acid addition salts are especially those with suitable inorganic or organic acids, for example strong mineral acids, such as hydrochloric acid, sulfuric acid or phosphoric acid, or organic acids, especially aliphatic or aromatic carboxylic or sulfonic acids, for example formic, acetic, propionic, succinic, glycolic, lactic, hydroxysuccinic, tartaric, citric, maleic, fumaric, hydroxymaleic, pyruvic, phenylacetic, benzoic, 4-aminobenzoic, anthranilic, 4-hydroxybenzoic, salicylic, 4-aminosalicylic, pamoic, gluconic, nicotinic, methanesulfonic, ethanesulfonic, halobenzenesulfonic, p-toluenesulfonic, naphthalenesulfonic, sulfanilic or cyclohexylsulfamic acid; or with other acidic organic substances, for example ascorbic acid. Pharmaceutically acceptable salts may also be formed, for example, with amino acids, such as arginine or lysine.

Compounds containing acid groups, for example a free carboxy or sulfo group, can also form pharmaceutically acceptable metal or ammonium salts, such as alkali metal or alkaline earth metal salts, for example sodium, potassium, magnesium or calcium salts, also ammonium salts derived from ammonia or suitable organic amines. Them come into consideration especially aliphatic, cycloaliphatic, cycloaliphatic-aliphatic or araliphatic primary, secondary or tertiary mono-, di- or poly-amines, such as lower alkylamines, for example di- or tri-ethylamine, hydroxy-lower alkylamines, for example 2hydroxyethylamine, bis(2-hydroxyethyl)amine or tris(2-hydroxyethyl)amine, basic aliphatic esters or carboxylic acids, for example 4-aminobenzoic acid 2-diethylaminoethyl ester, lower alkyleneamines, for example 1-ethylpiperidine, cycloalkylamines, for example dicyclohexylamine, benzylamines, for example N,N'-dibenzylethylenediamine; also heterocyclic bases, for example of the pyridine type, for example pyridine, collidine or quinoline. If several acidic or basic groups are present, mono- or poly-salts can be formed. Compounds according to the invention having an acidic and a basic group may also be in the form of internal salts, i.e. in the form of zwitterions and another part of the molecule in the form of a normal salt.

In the case of the above-mentioned individual compounds the pharmaceutically acceptable salts are included in each case insofar as the individual compound is capable of salt formation.

The compounds listed, including the individual compounds mentioned, both in free form and in salt form, may also be in the form of hydrates, or their crystals may include, for example, the solvent used for crystallisation. The present invention relates also to all those forms.

5

10

15

20

25

30

35

Many of the above-mentioned compounds, including the individual compounds mentioned, contain at least one asymmetric carbon atom. They can therefore occur in the form of R- or S-enantiomers and as enantiomeric mixtures thereof, for example in the form of a racemate. The present invention relates to the use of all those forms and to the use of all further isomers, and of mixtures of at least 2 isomers, for example mixtures of diastereoisomers or enantiomers which can occur when there are one or more further asymmetric centres in the molecule. Also included are, for example, all geometric isomers, for example cis- and trans-isomers, that can occur when the compounds contain one or more double bonds.

The daily doses required for the present invention depend entirely on the type of aromatase inhibitor that is used. Some inhibitors are more active than others and hence lower amounts of the former inhibitors could be used. The particular patient also determines dosage levels.

Typically, the amount of aromatase inhibitor may be selected from amounts that lower estrogen levels to post-menopausal levels in a female. For example the amount of aromatase inhibitor may be selected from amounts that lower the level of estrogen to about 100 pmol/L or less as measured by standard immunoassay techniques. These techniques are well known to those skilled in the art.

Examples of preferred suitable dosages are as follows. When the aromatase inhibitor is letrozole, it is preferably administered in a daily dose of from about 2.5 mg to about 5.0 mg. When the aromatase inhibitor is anastrozole, preferably, it is administered in a daily dose of from about 1 mg to about 2 mg. When the aromatase inhibitor is vorozole, the preferred daily dose is from about 2 to about 4 mg. Exemestane is preferably administered in a daily dose of about 25 mg.

Preferred is a total of 2 to 10 daily doses of the aromatase inhibitor with administration starting on any of days 1 to 5 of the menstrual cycle, where the female is ovulating. Most preferably the daily doses of the aromatase inhibitor comprise five daily doses.

The FSH used may be any of the commercially available products, the majority of which are produced by recombinant means. FSH may also be used in a form, which includes LH (Luteinizing Hormone).

The dosages for FSH may range from about 25 to about 600 units daily or its equivalent in other delivery forms with the period of administration being from about 1 to

about 15 days. The FSH may be administered simultaneously, consecutively, with or without a gap or with some dosage overlap.

Other types of ovulatory infertility which may be treated in accordance with the present invention may include endometriosis, cervical mucus abnormalities, older patients, increased baseline FSH concentration, elevated FSH concentration, and low male sperm count requiring IUI (Intrauterine Insemination) or TDI (therapeutic donor insemination) in which augmenting ovulation in the female partner is indicated.

Pharmaceutical Formulations

5

10

15

20

25

30

35

The pharmaceutical compositions that can be prepared according to the invention are compositions for enteral, such as peroral or rectal administration, also for transdermal or sublingual administration, and for parenteral, for example intravenous, subcutaneous and intramuscular, administration. Suitable unit dose forms, especially for peroral and/or sublingual administration, for example dragees, tablets or capsules, comprise preferably from approximately 0.01 mg to approximately 20 mg, especially from approximately 0.1 mg to approximately 10 mg, of one of the above-mentioned compounds or of a pharmaceutically acceptable salt thereof, together with pharmaceutically acceptable carriers. The preferred form of administration is oral. The proportion of active ingredient in such pharmaceutical compositions is generally from approximately 0.001% to approximately 60%, preferably from approximately 0.1% to approximately 20%.

Suitable excipients for pharmaceutical compositions for oral administration are especially fillers, such as sugars, for example lactose, saccharose, mannitol or sorbitol, cellulose preparations and/or calcium phosphates, for example tricalcium phosphate or calcium hydrogen phosphate, and binders, such as starches, for example corn, wheat, rice or potato starch, gelatin, tragacanth, methylcellulose and/or hydroxypropylcellulose, disintegrators, such as the above-mentioned starches, also carboxymethyl starch, cross-linked polyvinylpyrrolidone, agar, alginic acid or a salt thereof, such as sodium alginate, and/or cellulose, for example in the form of crystals, especially in the form of microcrystals, and/or flow regulators and lubricants, for example silicic acid, talc, stearic acid or salts thereof, such as magnesium or calcium stearate, cellulose and/or polyethylene glycol.

Dragee cores can be provided with suitable, optionally enteric, coatings, there being used inter alia concentrated sugar solutions which may comprise gum arabic, talc, polyvinylpyrrolidone, polyethylene glycol and/or titanium dioxide, or coating solutions in suitable solvents or solvent mixtures, or, for the preparation of enteric coatings, solutions of suitable cellulose preparations, such as acetylcellulose phthalate or hydroxypropylmethylcellulose phthalate.

Other orally administrable pharmaceutical compositions are dry-filled capsules consisting of gelatin, and also soft sealed capsules consisting of gelatin and a plasticiser,

such as glycerol or sorbitol. The dry-filled capsules may contain the active ingredient in the form of granules, for example in admixture with fillers, such as lactose, binders, such as starches, and/or glidants, such as talc or magnesium stearate, and, if desired, stabilisers. In soft capsules, the active ingredient is preferably dissolved or suspended in suitable oily excipients, such as fatty oils, paraffin oil or liquid polyethylene glycols, to which stabilisers and/or anti-bacterial agents may also be added. There may also be used capsules that are easily bitten through, in order to achieve by means of the sublingual ingestion of the active ingredient that takes place as rapid an action as possible.

5

10

15

20

25

30

35

Suitable rectally or transvaginally administrable pharmaceutical compositions are, for example, suppositories that consist of a combination of the active ingredient with a suppository base. Suitable suppository bases are, for example, natural or synthetic triglycerides, paraffin hydrocarbons, polyethylene glycols or higher alkanols. There may also be used gelatin rectal capsules, which contain a combination of the active ingredient with a base material. Suitable base materials are, for example, liquid triglycerides, polyethylene glycols or paraffin hydrocarbons.

Suitable formulations for transdermal administration comprise the active ingredient together with a carrier. Advantageous carriers include absorbable pharmacologically acceptable solvents that serve to facilitate the passage through the skin of the host. Transdermal systems are usually in the form of a bandage that comprises a support, a supply container containing the active ingredient, if necessary together with carriers, optionally a separating device that releases the active ingredient onto the skin of the host at a controlled and established rate over a relatively long period of time, and means for securing the system to the skin.

Suitable for parenteral administration are especially aqueous solutions of an active ingredient in water-soluble form, for example in the form of a water-soluble salt, and also suspensions of active ingredient, such as corresponding oily injection suspensions, there being used suitable lipophilic solvents or vehicles, such as fatty oils, for example sesame oil, or synthetic fatty acid esters, for example ethyl oleate, or triglycerides, or aqueous injection suspensions that comprise viscosity-increasing substances, for example sodium carboxymethylcellulose, sorbitol and/or dextran, and, optionally, stabilisers.

Dyes or pigments may be added to the pharmaceutical compositions, especially to the tablets or dragee coatings, for example for identification purposes or to indicate different doses of active ingredient.

The pharmaceutical compositions of the present invention can be prepared in a manner known per se, for example by means of conventional mixing, granulating, confectioning, dissolving or lyophilising processes. For example, pharmaceutical compositions for oral administration can be obtained by combining the active ingredient with solid carriers, optionally granulating a resulting mixture, and processing the mixture

or granules, if desired or necessary after the addition of suitable excipients, to form tablets or dragee cores.

Examples

5

10

15

The invention that is claimed is described in detail in the following Examples, which are intended merely to illustrate the invention, and in no way to represent a limitation thereof.

Example 1

In this example the use of the AI, letrozole, for ovulation induction in 10 patients who either failed to ovulate (n=3) or ovulated with an endometrial thickness <5 mm (n=7) in response to CC administration was examined. In all patients, letrozole treatment was given orally, at least two months after the last CC cycle, in a dose of 2.5 to 5mg/day, from days 3 to 7 or 5 to 9 of the menstrual cycle. HCG 10,000 IU was given to all except one patient to trigger ovulation. Ten patients completed 12 cycles (one patient completed three cycles). Ovulation occurred in 9 cycles (75%) and pregnancy in 4 out of 10 patients (40%). The data is presented in Table 1 below.

Table 1									
	Age	Day of HCG admin.	Follicles > 1.5 Cm On day of HCG admin.	Endometrial Thickness (Cm.)	Estradiol on day of HCG admin. (pmol)	LH on day of HCG admin. (IU/L)			
Mean	33.4	15	2	0.8	1036	16			
Range	28-40	11-18	1-3	0.6-0.9	107-2347	3.1-66			
Median	33.5	15	2	0.8	988	7.8			

From the above-mentioned data, the use of letrozole for obtaining multiple follicles in ovulation induction protocols appears to be effective.

20 Example 2

25

Eight patients with unexplained infertility undergoing intrauterine insemination (IUI) received hFSH (human FSH) from cycle day 3 and were considered poor responders (<3 dominant follicles) during 16 FSH-only cycles. Subsequently, they were offered letrozole 2.5 mg/day from days 3 to 7 of the menstrual cycle with FSH (50-225 IU/day) starting on day 7. HCG (10,000 IU) was given when leading follicles were >2 cm followed by IUI. The mean + SD age and duration of infertility were 36.5 + 2.96 and 4.6 + 1.2 years, respectively. The data appears in Table 2 below.

Table 2							
	FSH only	Letrozole + FSH	Р				
	(16 cycles)	(8 cycles)	value				
FSH/ cycle (IU)	1469 + 498	603 + 510	< 0.05				
Stimulation days/ cycle	9.1 + 3	6.8 + 2.4	NS				
Day of HCG administration	12.2 + 2.9	13.3 + 2.1	NS				
Number of mature follicles	1.88 + 0.7	3.5 + 1.3	< 0.05				
E2 on HCG day (pmol/L)	1893 + 1066	1689 + 1044	NS				
E2/mature follicle on HCG	1097 + 557	483 + 259	< 0.05				
day (pmol/L)							
Endometrial thickness on	0.92 + 0.15	0.93 + 0.14	NS				
HCG day (cm)							
LH on HCG day (IU/L)	14.7 + 13.2	10.4 + 8.5	NS				

NS = Not significant

During letrozole + FSH cycles two pregnancies were achieved (25%). In this example, a potential benefit of letrozole for improving ovarian response to FSH in poor responders is shown. The dose of FSH was significantly reduced as compared with administration of FSH alone and the number of mature follicles was significantly increased.

Example 3

5

10

15

Fifteen patients who either failed to ovulate (6 cycles) or ovulated with an endometrial thickness <5 mm (24 cycles) in response to CC and who did not conceive were given letrozole orally, at least two months after the last CC cycle, in a dose of 2.5 to 5mg/day, from day 3 to 7 or 5 to 9 of the menstrual cycle. HCG 10,000 IU was given to trigger ovulation. CC was given in a dose of 50-100 mg on days 3-7 or 5-9.

Fifteen patients completed 17 letrozole cycles. Ovulation occurred in 13 cycles (77%) and pregnancy in 5 out of 15 patients (33%). The following table shows summary of CC and letrozole cycles.

Table 3								
	Mean			Range		Median		
Treatment	Letrozole	CC	P	Letrozole	CC	Letrozole	CC	
Day of hCG administration	14.5	12.6	S	11-18	11-16	15	12	
Number of Days from last letrozole tablet to HCG day	6.7	4.4	S	2-9	2 –7	7	4	
Endometrial Thickness (Cm.)	0.8	0.5	S	0.6-1.1	0.4-0.8	0.8	0.4	
Follicles > 1.5 Cm on	2.4	1.9	NS	1-3	1-5	2	2	

Table 3								
	Mean			Range		Median		
Treatment	Letrozole	CC	Р	Letrozole	CC	Letrozole	CC	
day of hCG administration								
Estradiol (pmol/L) on day of hCG administration	1016	2145	S	107-2347	362-5210	901	1668	
Estradiol per mature follicle (pmol/L)	392	1278	S	107-837	177-2404	289	1486	
LH on day of hCG administration (IU/L)	16	16	NS	3.1-66	3-66	8.2	8	

P value (<0.005 = significant) S = Significant NS = Not Significant

These results illustrate the improvement letrozole offers over CC.

Example 4

5

10

15

20

25

This was a controlled study that included prospectively two study groups who received letrozole, 2.5 mg/day from day 3 to 7 of the menstrual cycle, in addition to FSH, and two control groups received FSH only. The study groups included 15 PCOS patients and 12 unexplained infertility patients. The control groups consisted of 25 PCOS patients and 55 unexplained infertility patients. All patients received recombinant or highly purified FSH (50-150 IU/day starting on day 3 to 7 until day of hCG (10,000 IU) that was given when 2 leading follicles were >2 cm). The FSH regimen was based on the patient's clinical profile. Patients were not randomized. All patients had intrauterine insemination. There was no statistically significant difference between the study and control groups as regards age, weight, infertility duration, number of prior insemination cycles, semen parameters or type of FSH.

The FSH needed was statistically significantly lower when letrozole was used in both study groups compared with the control groups. However, there was no significant difference, in number of follicles >1.8 cm., endometrial thickness, LH level or day of HCG administration. Estradiol level was statistically significantly lower in letrozole/FSH cycles but still in the normal physiological range. Pregnancy rate was (20%) in both PCOS study and control groups. In the unexplained infertility groups, pregnancy rate was 25% in the study group versus 18% in the control group. The difference was not significant.

It would seem that inhibition of estrogen synthesis by AI in the early part of the menstrual cycle would release the estrogenic negative feedback resulting in an increase in gonadotropin secretion. Moreover, by inhibiting the conversion of androgens into estrogens, the accumulating androgens may increase follicular sensitivity to FSH through amplification of FSH receptor gene expression. This example demonstrates the result of applying AI to improve the response to FSH without having antiestrogenic effects as seen with clomiphene citrate. Such treatment offers a decrease in the expense of gonadotropin

treatment and provides a therapy for low responders who require high FSH doses during ovarian stimulation.

Table 4						
	PCOS	PCOS		unexplained infertility	unexplained infertility	
Treatment	letrozole + FSH	FSH only	P value	Letrozole + FSH	FSH only	P value
Pregnancy rate	20%	20%	ns	25%	18%	ns
Total FSH dose/cycle (IU)	525	955	<0.05	585	1320	<0.05
Day of hCG admin.	12	12	ns	12	12	ns
Endometrial thickness (on HCG day)	11.8	11.7	ns	11.5	12.1	ns
Follicle (>1.8cm) on hCG day	3.7	3.6	ns	3.4	3.2	ns
Estradiol on hCG day (pmol/L)	2010	3480	0.05	2130	3140	<0.05
Estradiol/ma ture follicle (pmol/L)	543	967	0.05	626	969	<0.05
LH on hCG day (IU/L)	15.3	17.8	ns	16.3	18.3	ns

ns = not significant

5

10

15

20

BRIEF DESCRIPTION OF THE DRAWINGS

The accompanying figures are meant to illustrate the present invention and should not be used to limit the invention in any way.

In Figure 1 there is shown a bar graph of pregnancy rate after intrauterine insemination for patients receiving a variety of fertility treatments including the multiple dose treatments of the present invention.

Figure 2 is a bar graph illustrating pregnancy rate after timed intercourse, the patients having undergone CC and letrozole treatments, with a comparison with a patient group that received no treatment.

DETAILED DESCRIPTION OF THE DRAWINGS

In Fig. 1, there is shown pregnancy rates for 292 cycles of ovulation induction (PCOS) or ovulation augmentation (unexplained infertility) for intrauterine insemination of washed sperm (IUI) in the Reproductive Biology Unit of the Division of Reproductive Sciences at the University of Toronto during the year 2000. The data was collected retrospectively and the women may have had one or more cycles of each treatment or more than one treatment. Natural refers to no drug treatment in 86 cycles, CC refers to clomiphene citrate (50 to 100 mg per day for 5 days) in 82 cycles, LETROZOLE refers to

letrozole (2.5 mg per day for 5 days) in 49 cycles, CC + FSH refers to clomiphene citrate (50 to 100 mg per day for 5 days) plus recombinant follicle stimulating hormone injections (75 to 150 IU per day) until administration of human chorionic gonadotropin (hCG), and LET + FSH refers to letrozole (2.5 mg per day for 5 days) plus recombinant follicle stimulating hormone injections (75 to 150 IU per day) until administration of hCG. Pregnancy was defined as the presence of a gestational sac on ultrasound (clinical pregnancy) and did not include chemical pregnancy (elevated HCG only).

5

10

15

20

25

In Fig. 2, there is shown pregnancy rates for 472 cycles of ovulation induction (PCOS patients) or ovulation augmentation (unexplained infertility patients) for timed intercourse in the Reproductive Biology Unit of the Division of Reproductive Sciences at the University of Toronto during the year 2000. The data was collected retrospectively and the women may have had one or more cycles of each treatment or more than one treatment. Natural refers to no drug treatment in 112 cycles, CC refers to clomiphene citrate (50 to 100 mg per day for 5 days) in 301 cycles, and LETROZOLE refers to letrozole (2.5 mg per day for 5 days) in 59 cycles. Pregnancy was defined as the presence of a gestational sac on ultrasound (clinical pregnancy) and did not include chemical pregnancy (elevated HCG only).

While the invention has been described with particular reference to certain embodiments thereof, it will be understood that changes and modifications may be made by those of ordinary skill in the art within the scope and spirit of the following claims.

In the claims, the word "comprising" means "including the following elements (in the body), but not excluding others"; the phrase "consisting of" means "excluding more than traces of other than the recited ingredients"; and the phrase "consisting essentially of" means "excluding unspecified ingredients which materially affect the basic characteristics of the composition".

REFERENCES

¹ Garcia J, Jones GS and Wentz AC. The use of clomiphene citrate. Fertil Steril 1977, 28:707-17.

² Goldfarb A.F., Morales A., Rakoff A.E. and Protos P. Critical review of 160 clomiphenerelated pregnancies. Obstet Gynecol 1968, 31:342-345.

³ Randall JM, Templeton A. Cervical mucus score and in vitro sperm mucus interaction in spontaneous and clomiphene citrate cycles. Fertil Steril 1991; 56:465-8; and Gelety TJ and Buyalos RP.The effect of clomiphene citrate and menopausal gonadotropins on cervical mucus in ovulatory cycles. Fertil Steril 1993, 60:471-476.

⁴ Gonen Y, Casper RF. Sonographic Determination of an Adverse Effect of Clomiphene Citrate on Endometrial Growth. Hum Reprod 1990; 5:670-4.

⁵ Mikkelson TJ, Kroboth PD, Cameron WJ, Dittert LW, Chungi V, Manberg PJ. Singledose pharmacokinetics of clomiphene citrate in normal volunteers. Fertil Steril 1986; 46:392-6.

⁶ Fluker MR, Urman B, Mackinnon M et al. Exogenous gonadotropin therapy in World Health Organization Groups I and II ovulatory disorders. Obstet Gynecol 1994; 83:189–96.

⁷ Fisch P, Casper RF, Brown SE, Wrixon W, Collins JA, Reid RL, Simpson C. Unexplained infertility: evaluation of treatment with clomiphene citrate and human chorionic gonadotropin. Fertil Steril 1989; 51(5): 828-33.

⁸ Sereepapong W, Triratanachat S, Sampatanukul P, Pruksananonda K, Boonkasemsanti K and Reinprayoon D. Effects of clomiphene citrate on the endometrium of regularly cycling women. Fertil Steril 2000; (73): 287-91.

⁹ Taymor M L. The regulation of follicle growth: some clinical implications in reproductive endocrinology. Fertil Steril 1996; 65(2): 235-47

¹⁰ Wysowski DE. Use of fertility drugs in the United States, 1979 through 1991. Fertil Steril 1993;60:1096-98

¹¹ Adashi: Clomiphene citrate: mechanism(s) and site(s) of action--a hypothesis revisited. Fertil Steril 1984; 42(3):331-44

¹² Dickey RP, Vorys N, Stevens VC, Besch PK, Hamwi GJ, Ullery JC. Observations on the mechanism of action of clomiphene (MRL-41). Fertil Steril 1965;16:485-94

¹³ Kettel LM, Roseff SJ, Berga SL, Mortola JF, Yen SS. Hypothalamic-pituitary-ovarian response to clomiphene citrate in women with polycystic ovary syndrome. Fertil Steril 1993;59(3):532-8.

¹⁴ Archer DF, Hofmann G, Brzyski R, Ross B, Scott RT, Philput CB, Oehninger S, Ware JC. Effects of clomiphene citrate on episodic luteinizing hormone secretion throughout the menstrual cycle. Am J Obstet Gynecol 1989;161(3):581-9.

¹⁵ Adashi: Clomiphene citrate: mechanism(s) and site(s) of action--a hypothesis revisited. Fertil Steril 1984; 42(3):331-44

¹⁶ Adashi: Clomiphene citrate: mechanism(s) and site(s) of action--a hypothesis revisited. Fertil Steril 1984; 42(3):331-44

¹⁷ Yagel S, Ben-Chetrit A, Anteby E, Zacut D, Hochner-Celnikier D and Ron M. The effect of ethinyl estradiol on endometrial thickness and uterine volume during ovulation induction by clomiphene citrate. Fertil Steril 1992, 57:33-36.

¹⁸ Ben-Ami M, Geslevich Y, Matilsky M, Battino S, Weiner E et al. Exogenous estrogen therapy concurrent with clomiphene citrate--lack of effect on serum sex hormone levels and endometrial thickness. Gynecol Obstet Invest. 1994;37(3):180-2.

¹⁹ Bateman BG, Nunley WC Jr and Kolp LA. Exogenous estrogen therapy for treatment of clomiphene citrate–induced cervical mucus abnormalities: is it effective? Fertil Steril 1990, 54:577-9

²⁰ Wu CH, Winkel CA. The effect of therapy initiation day on clomiphene citrate therapy. Fertil Steril 1989;52:564-568

²¹ Saleh A, Biljan MM, Tan SSSL and Tulandi T. Effects of Tamoxifen (Tx) on Endometrial Thickness and Pregnancy Rates in Women Undergoing Superovulation with Clomiphene Citrate (CC) and Intrauterine Insemination (IUI). Fertil Steril 2000; 74(S1):S90

²² Sioufi A, Gauducheau N, Pineau V, et al: Absolute bioavailability of letrozole in healthy post-menopausal women. Biopharm Drug Dispos 1997; 18:779-89; and Sioufi A, Sandrenan N, Godbillon J, Trunet P, Czendlik C, Howald H, Pfister C, Ezzet F. Comparative bioavailability of letrozole under fed and fasting conditions in 12 healthy

subjects after a 2.5 mg single oral administration. Biopharm Drug Dispos 1997; 18(6): 489-97.

²³ Cole PA, Robinson CH. Mechanism and inhibition of cytochrome P-450 aromatase, J. Med. Chem. 33 (1990) 2933-2944; and Akhtar M, Njar VCO, Wright JN. Mechanistic studies on aromatase and related C-C bond cleaving P-450 enzymes, J Steroid Biochem Mol Biol 1993; (44): 375-387.

²⁴ Santen RJ, Manni A, Harvey H, Redmond C. Endocrine treatment of breast cancer in women. Endocrine Rev 1990;11:1–45.

²⁵ Nebert DW, Nelson DR, Coon MJ, Estabrook RW, Feyereisen R, et al. The P-450 superfamily: update on new sequences, gene mapping and recommended nomenclature, DNA Mol. Biol. 10 (1991) 1-14.

²⁶ R.C. Coombes, P. Goss, M. Dowsett, J.C. Gazet, A.M.H. Brodie, 4-Hydroxyandrostenedione treatment of postmenopausal patients with advanced breast cancer, The Lancet 2,1984,1237-1239.

²⁷ Santen RJ, Lipton A, Kendall J. Successful medical adrenalectomy with aminoglutethimide: role of altered drug metabolism. J Am Med Assoc 1974;230:1661.

²⁸ Harris AL, Dowsett M, Smith IE et al. Aminoglutethimide in car-premenopausal patients with breast cancer: endocrine studies and tumour response. Cancer Chemother Pharmacol 1980;5:23.

²⁹ Marty M, Gershanovich M, Campos B, Romien G, Lurie H, Bonaventura T, et al. Als, a new potent, selective aromatase inhibitor superior to aminoglutethimide (AG) in postmenopausal women with advanced breast cancer previously treated with antioestrogens. Proc Am Soc Clim Oncol 1997;16:156; and Dowsett M. Biological background to aromatase inhibition. The Breast 1996; 5:196-201.

³⁰ Sinha S, Kaseta J, Santner LM et al: Effects of CGS20267 on ovarian aromatase and gonadotropin levels in the rat. Breast Cancer Res Treat 1998; 48:45-51.

³¹ Shetty G, Krishnamurthy H, Krishnamurthy HN et al: Effect of estrogen deprivation on the reproductive physiology of male and female primates. J Steroid Biochem Biol 1997; 61:157-66.

³² Geisler J, King N, Dowsett Met al. Influence of anastrozole (Arimidex), a selective, nonsteroidal aromatase inhibitor, on in vivo aromatisation and plasma oestrogen levels in postmenopausal women with breast cancer. Br J Cancer 1996; 74: 1286-91.

³³ Sioufi A, Gauducheau N, Pineau V, et al: Absolute bioavailability of letrozole in healthy post-menopausal women. Biopharm Drug Dispos 1997; 18:779-89.

³⁴ Trunet PF, Mueller P, Bhatnagar PS, Dickes I, Monnet G and White G. Open dose-finding study of a new potent and selective nonsteroidal aromatase inhibitor, CGS 20 267, in healthy male subjects. J Clinc Endocrinol Metab 1993; 77: 319-323.

³⁵ Femara professional information brochure. Novartis Pharmaceuticals Corporation. East Hanover, New Jersey 2000.

³⁶ Mitwally MFM and Casper RF. The Use of an Aromatase Inhibitor for Induction of Ovulation in Cases of Clomiphene Citrate Failure. [Abstract number O-178] In: Program and abstracts of The 16th Annual Meeting of the European Society for Human Reproduction and Embryology (ESHRE), June 2000, Bologna, Italy; and Mitwally MFM and Casper RF. Aromatase Inhibition: A novel Method of Ovulation Induction in Women With Polycystic Ovarian Syndrome Reprod Technol 2000; 10(5) In Press.

³⁷ Mitwally MFM and Casper RF. The Aromatase Inhibitor, Letrozole: a Promising Alternative for Clomiphene Citrate for Induction of Ovulation. [Abstract number O-091] In: Program and abstracts of The 56th Annual Meeting of the American Society for Reproductive Medicine (ASRM), October 2000, San Diego, CA, USA. Winner of the Prize paper award of the Society of Reproductive Endocrinology and Infertility; and Mitwally MFM and Casper RF: Use of an aromatase inhibitor for induction of ovulation in patients with an inadequate response to clomiphene citrate. Fertil Steril 2001; 75(2): 305-9.

³⁸ Mitwally MFM and Casper RF. The Aromatase Inhibitor, Letrozole, Decreases FSH Dose Required for Ovarian Superovulation. The 46th Annual Meeting of the Canadian Fertility and Andrology Society. Newfoundland, Canada. September 2000; and Mitwally MFM and Casper RF. Aromatase inhibition decreases FSH dose needed during controlled ovarian hyperstimulation: A controlled prospective trial. Meeting of the Society for Gynecologic Investigation, March 2001, Toronto, Canada. Winner of the President Presenter's Award

³⁹ Mitwally MFM and Casper RF. Aromatase Inhibition Improves Ovarian Response to FSH: A Potential Option for Low Responders During Ovarian Stimulation. The 48th

meeting of the Pacific Coast Fertility Society Meeting, Rancho Las Palmas Resort and Spa, CA, USA. April 2001.

⁴⁰ Weil S; Vendola K; Zhou J; Bondy CA. Androgen and follicle-stimulating hormone interactions in primate ovarian follicle development. J Clin Endocrinol Metab 1999;84(8):2951-6.

⁴¹ Vendola KA, Zhou J, Adesanya OO, Weil SJ, Bondy CA. Androgens stimulate early stages of follicular growth in the primate ovary. J Clin Invest 1998;101(12):2622-9.

CLAIMS

 A method of inducing ovulation in a female suffering from anovulatory infertility which comprises administering to said female two or more daily doses of at least one aromatase inhibitor.

- 2. A method as claimed in Claim 1, wherein from 2 to 10 daily doses of the aromatase inhibitor are administered.
- 3. A method as claimed in Claim 1, wherein the aromatase inhibitor is selected from aromatase inhibitors having a half-life of about 8 hours to about 4 days.
- 4. A method as claimed in Claim 1, wherein the aromatase inhibitor is selected from aromatase inhibitors having a half-life of about 2 days.
- 5. A method as claimed in Claim 1, wherein the aromatase inhibitor is selected from nonsteroidal and reversible aromatase inhibitors.
- 6. A method as claimed in Claim 1, wherein the aromatase inhibitor is administered orally.
- 7. A method as claimed in Claim 1, wherein the amount of aromatase inhibitor is selected from amounts that lower estrogen levels to post-menopausal levels in a female.
- 8. A method as claimed in Claim 1, wherein the amount of aromatase inhibitor is selected from amounts that lower estrogen levels to about 100 pmol/L or less as measured by standard immunoassay techniques.
- 9. A method as claimed in Claim 1, wherein the aromatase inhibitor is letrozole and is administered in a daily dose of from about 2.5 mg to about 5.0 mg.
- 10. A method as claimed in Claim 1, wherein the aromatase inhibitor is anastrozole and is administered in a daily dose of from about 1 mg to about 2 mg.
- 11. method as claimed in Claim 1, wherein the aromatase inhibitor is vorozole and is administered in a daily dose of from about 2 mg to about 4 mg.
- 12. A method as claimed in Claim 1, wherein the aromatase inhibitor is exemestane and is administered in a daily dose of about 25 mg to 50 mg.
- 13. A method for augmenting ovulation in an ovulating female suffering from unexplained infertility or another type of ovulatory infertility which comprises administering to said female two or more daily doses of at least one aromatase inhibitor early in one or more menstrual cycles.
- 14. A method as claimed in Claim 13, wherein from 2 to 10 daily doses of the aromatase inhibitor are administered starting on any of days 1 to 5 of the menstrual cycle.
- 15. A method as claimed in Claim 13, wherein the aromatase inhibitor is selected from aromatase inhibitors having a half-life of about 8 hours to about 4 days.

16. A method as claimed in Claim 13, wherein the aromatase inhibitor is selected from aromatase inhibitors having a half-life of about 2 days.

- 17. A method as claimed in Claim 13, wherein the amount of aromatase inhibitor is selected from amounts that lower estrogen levels to post-menopausal levels in a female.
- 18. A method as claimed in Claim 13, wherein the amount of aromatase inhibitor is selected from amounts that lower estrogen levels to about 100 pmol/L or less as measured by standard immunoassay techniques.
- 19. A method as claimed in Claim 13, wherein the aromatase inhibitor is selected from nonsteroidal and reversible aromatase inhibitors.
- 20. A method as claimed in Claim 13, wherein the aromatase inhibitor is administered orally.
- 21. A method as claimed in Claim 13, wherein the aromatase inhibitor is letrozole and is administered in a daily dose of from about 2.5 mg to about 5.0 mg.
- 22. A method as claimed in Claim 13, wherein the aromatase inhibitor is anastrozole and is administered in a daily dose of from about 1 mg to about 2 mg.
- 23. A method as claimed in Claim 13, wherein the aromatase inhibitor is vorozole and is administered in a daily dose of from about 2 mg to about 4 mg.
- 24. A method as claimed in Claim 13, wherein the aromatase inhibitor is exemestane and is administered in a daily dose of about 25 mg to about 50 mg.
- 25. A method of substantially reducing dosage levels of follicle stimulating hormone (FSH) for administration to a female undergoing infertility treatment which comprises administering a combination of two or more daily doses of at least one aromatase inhibitor (AI) with a plurality of daily doses of follicle stimulating hormone (FSH).
- 26. A method as claimed in Claim 25, wherein daily doses Al and FSH are administered simultaneously or consecutively or consecutively with a gap or with some overlap.
- 27. A method as claimed in Claim 25, wherein the daily dose of follicle stimulating hormone ranges from about 25 to about 600 units or an equivalent dosage in another form of administration.
- 28. A method as claimed in Claim 25, wherein the aromatase inhibitor is selected from aromatase inhibitors having a half-life of about 8 hours to about 4 days.
- 29. A method as claimed in Claim 25, wherein the aromatase inhibitor is selected from aromatase inhibitors having a half-life of about 2 days.
- 30. A method as claimed in Claim 25, wherein the amount of aromatase inhibitor is selected from amounts that lower estrogen levels to post-menopausal levels in a female.

31. A method as claimed in Claim 25, wherein the amount of aromatase inhibitor is selected from amounts that lower estrogen levels to about 100 pmol/L or less as measured by standard immunoassay techniques.

- 32. A method as claimed in Claim 25, wherein the aromatase inhibitor is selected from nonsteroidal and reversible aromatase inhibitors.
- 33. A method as claimed in Claim 25, wherein the aromatase inhibitor is administered orally.
- 34. A method as claimed in Claim 25, wherein the aromatase inhibitor is letrozole and is administered in a daily dose of from about 2.5 mg to about 5.0 mg and the daily dose of follicle stimulating hormone ranges from about 25 to about 600 units or an equivalent dosage in another form of administration.
- 35. A method as claimed in Claim 25, wherein the aromatase inhibitor is anastrozole and is administered in a daily dose of from about 1 mg to about 2 mg and the daily dose of follicle stimulating hormone ranges from about 25 to about 600 units or an equivalent dosage in another form of administration.
- 36. A method as claimed in Claim 25, wherein the aromatase inhibitor is vorozole and is administered in a daily dose of from about 2 mg to about 4 mg and the daily dose of follicle stimulating hormone ranges from about 25 to about 600 units or an equivalent dosage in another form of administration.
- 37. A method as claimed in Claim 25, wherein the aromatase inhibitor is exemestane and is administered in a daily dose of about 25 mg to about 50 mg and the daily dose of follicle stimulating hormone ranges from about 25 to about 600 units or an equivalent dosage in another form of administration.
- 38. A method of increasing response to a follicle stimulating hormone from a female who is a poor responder to follicle stimulation, which comprises administering a combination of two or more daily doses or at least one aromatase inhibitor (AI) with a plurality of daily doses of follicle stimulating hormone (FSH).
- 39. A method as claimed in Claim 38, wherein separate daily doses Al and FSH are administered simultaneously or consecutively or with some overlap.
- 40. A method as claimed in Claim 38, wherein the daily dose of follicle stimulating hormone ranges from about 25 to about 600 units or an equivalent dosage in another form of administration.
- 41. A method as claimed in Claim 38, wherein the aromatase inhibitor is selected from aromatase inhibitors having a half-life of about 8 hours to about 4 days.
- 42. A method as claimed in Claim 38, wherein the aromatase inhibitor is selected from aromatase inhibitors having a half-life of about 2 days.

43. A method as claimed in Claim 38, wherein the aromatase inhibitor is selected from nonsteroidal and reversible aromatase inhibitors.

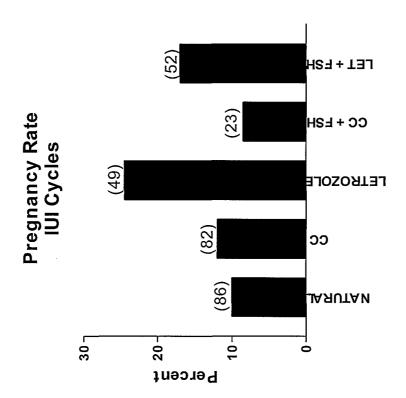
- 44. A method as claimed in Claim 38, wherein the amount of aromatase inhibitor is selected from amounts that lower estrogen levels to post-menopausal levels in a female.
- 45. A method as claimed in Claim 38, wherein the amount of aromatase inhibitor is selected from amounts that lower the level of estrogen to about 100 pmol/L or less as measured by standard immunoassay techniques.
- 46. A method as claimed in Claim 38, wherein the aromatase inhibitor is administered orally.
- 47. A method as claimed in Claim 38, wherein the aromatase inhibitor is letrozole and is administered in a daily dose of from about 2.5 mg to about 5.0 mg and the daily dose of follicle stimulating hormone ranges from about 25 to about 600 units or an equivalent dosage in another form of administration.
- 48. A method as claimed in Claim 38, wherein the aromatase inhibitor is anastrozole and is administered in a daily dose of from about 1 mg to about 2 mg and the daily dose of follicle stimulating hormone ranges from about 25 to about 600 units or an equivalent dosage in another form of administration.
- 49. A method as claimed in Claim 38, wherein the aromatase inhibitor is vorozole and is administered in a daily dose of from about 2 mg to about 4 mg and the daily dose of follicle stimulating hormone ranges from about 25 to about 600 units or an equivalent dosage in another form of administration.
- 50. A method as claimed in Claim 38, wherein the aromatase inhibitor is exemestane and is administered in a daily dose of about 25 mg to about 50 mg and the daily dose of follicle stimulating hormone ranges from about 25 to about 600 units or an equivalent dosage in another form of administration.
- 51. A pharmaceutical preparation for treating infertility in a female comprising two or more daily doses of a composition comprising an effective amount for inducing or augmenting ovulation of an aromatase inhibitor together with a pharmaceutically acceptable carrier.
- 52. A two component pharmaceutical preparation for treating infertility in a female comprising two or more daily doses of an aromatase inhibitor together with a pharmaceutically acceptable carrier in combination with a plurality of daily doses of follicle stimulating hormone together with a pharmaceutically acceptable carrier.
- 53. The use of two or more daily doses of an aromatase inhibitor for treating infertility in a female, each dose comprising an effective amount of an aromatase inhibitor for inducing or augmenting ovulation.

54. The use of two or more daily doses of an aromatase inhibitor in combination with a plurality of daily doses of follicle stimulating hormone for treating infertility in a female wherein the amount of follicle stimulating hormone is substantially reduced as compared with the use of follicle stimulating hormone on its own.

- 55. The use of two or more daily doses of an aromatase inhibitor in combination with a plurality of daily doses of follicle stimulating hormone for treating a female who is a poor responder to follicle stimulation to increase follicle production.
- 56. The use of two or more daily doses of an aromatase inhibitor in the preparation of a medicament for the treatment of infertility in a female.
- 57. The use of two or more daily doses of an aromatase inhibitor in combination with a plurality of daily doses of follicle stimulating hormone for treating infertility in a female.

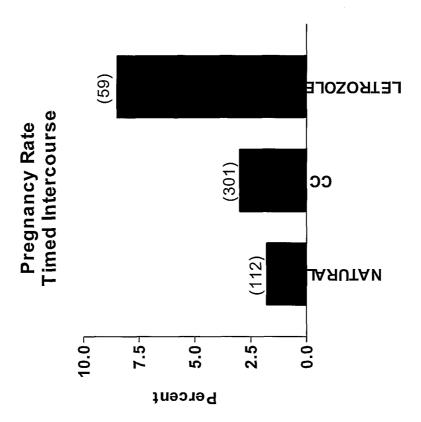
1/2

Figure 1



2/2

Figure 2



INTERNATIONAL SEARCH REPORT

tional Application No tu/CA 01/00517

A. CLASSIFICATION OF SUBJECT MATTER IPC 7 A61K31/56 A61K31/4196 A61K38/24 A61P5/24 A61P15/00 //(A61K38/24,31:56),(A61K38/24,31:4196)

According to International Patent Classification (IPC) or to both national classification and IPC

B. FIELDS SEARCHED

 $\begin{array}{ll} \mbox{Minimum documentation searched (classification system followed by classification symbols)} \\ \mbox{IPC} & 7 & \mbox{A61K} \end{array}$

Documentation searched other than minimum documentation to the extent that such documents are included in the fields searched

Electronic data base consulted during the international search (name of data base and, where practical, search terms used)

EPO-Internal, WPI Data, PAJ, CHEM ABS Data, BIOSIS, MEDLINE

	ENTS CONSIDERED TO BE RELEVANT		
Category °	Citation of document, with indication, where appropriate, of t	Relevant to claim No.	
X	"The ovulatory cycle and drug Letrozole Proctocol" INTERNET, 'Online! February 2001 (2001-02), XP002 Retrieved from the Internet: <url:http: www.baby-makers.co<br="">rycycleanddrugtherapy.html> 'retrieved on 2002-07-10! the whole document</url:http:>	2205541	1-9, 13-21, 51,53,56
	ther documents are listed in the continuation of box C.	Patent family members are listed	in anney
<u> </u>		Patent family members are listed	m annex.
 Special categories of cited documents: "A" document defining the general state of the art which is not considered to be of particular relevance "E" earlier document but published on or after the international filing date "L" document which may throw doubts on priority claim(s) or which is cited to establish the publication date of another citation or other special reason (as specified) "O" document referring to an oral disclosure, use, exhibition or other means "P" document published prior to the international filing date but later than the priority date claimed 		 "T" later document published after the international filing date or priority date and not in conflict with the application but cited to understand the principle or theory underlying the invention "X" document of particular relevance; the claimed invention cannot be considered novel or cannot be considered to involve an inventive step when the document is taken alone "Y" document of particular relevance; the claimed invention cannot be considered to involve an inventive step when the document is combined with one or more other such documents, such combination being obvious to a person skilled in the art. "&" document member of the same patent family 	
other P' docum	man the phonty date claimed	Date of mailing of the international search report	
other P docum later t	actual completion of the international search	Date of mailing of the international se	•
other P docum later t		Date of mailing of the international se 21/08/2002	,

INTERNATIONAL SEARCH REPORT

Ir tional Application No
PCT/CA 01/00517

	ation) DOCUMENTS CONSIDERED TO BE RELEVANT	
Category °	Citation of document, with indication, where appropriate, of the relevant passages	Relevant to claim No.
X	MITWALLY M.F.M. AND CASPER R.F.: "Use of aromatase inhibitor for induction of ovulation in patients with an inadequate response to clomiphene citrate" FERTILITY AND STERILITY, vol. 75, no. 2, February 2001 (2001-02), pages 305-309, XP002205542 us the whole document	1-9, 13-21, 51,53,56
X	M D MITWALLY, R F CASPER: "Aromatase Inhibition: A Novel Method of Ovulation Induction In Women With Polycystic Ovary Syndrome" REPRODUCTIVE TECHNOLOGIES, vol. 10, no. 5, 2000, pages 244-247, XP008005828 the whole document	1-9, 13-21, 51,53,57
X	DE 196 22 457 A (SCHERING AG) 27 November 1997 (1997-11-27) abstract; claims 1-15	1
X	DE 43 30 237 A (SCHERING AG) 16 March 1995 (1995-03-16) abstract column 1, line 65 - line 67 claims 1-14	

rnational application No. PCT/CA 01/00517

INTERNATIONAL SEARCH REPORT

Box I	Observations where certain claims were found unsearchable (Continuation of item 1 of first sheet)
This Inte	ernational Search Report has not been established in respect of certain claims under Article 17(2)(a) for the following reasons:
1. χ	Claims Nos.: because they relate to subject matter not required to be searched by this Authority, namely: see FURTHER INFORMATION sheet PCT/ISA/210
2.	Claims Nos.: because they relate to parts of the International Application that do not comply with the prescribed requirements to such an extent that no meaningful International Search can be carried out, specifically:
3.	Claims Nos.: because they are dependent claims and are not drafted in accordance with the second and third sentences of Rule 6.4(a).
Box II	Observations where unity of invention is lacking (Continuation of item 2 of first sheet)
This Inte	ernational Searching Authority found multiple inventions in this international application, as follows:
1.	As all required additional search fees were timely paid by the applicant, this International Search Report covers all searchable claims.
2.	As all searchable claims could be searched without effort justifying an additional fee, this Authority did not invite payment of any additional fee.
3.	As only some of the required additional search fees were timely paid by the applicant, this International Search Report covers only those claims for which fees were paid, specifically claims Nos.:
4.	No required additional search fees were timely paid by the applicant. Consequently, this International Search Report is restricted to the invention first mentioned in the claims; it is covered by claims Nos.:
Remark	The additional search fees were accompanied by the applicant's protest. No protest accompanied the payment of additional search fees.

FURTHER INFORMATION CONTINUED FROM PCT/ISA/ 210

Continuation of Box I.1

Although claims 1-50,53-55,57 are directed to a method of treatment of the human/animal body, the search has been carried out and based on the alleged effects of the compound/composition.

Continuation of Box I.1

Rule 39.1(iv) PCT - Method for treatment of the human or animal body by therapy

INTERNATIONAL SEARCH REPORT

Information on patent family members

In onal Application No トレルでA 01/00517

Patent document cited in search report	Publication date	Patent family member(s)	Publication date
DE 19622457 A	27-11-1997	DE 19622457 A1 AT 209656 T AU 707723 B2 AU 3029297 A DE 59705562 D1 WO 9745441 A1 EP 0906332 A1 HU 9903353 A2 JP 2000510861 T US 6288051 B1	27-11-1997 15-12-2001 15-07-1999 05-01-1998 10-01-2002 04-12-1997 07-04-1999 28-03-2000 22-08-2000 11-09-2001
DE 4330237 A	16-03-1995	DE 4330237 A1	16-03-1995